The Air Force in Facts and Figures

2011 USAF Almanac

Structure of the Force

How the Air Force Is Organized

There is considerable variation in how the major commands and subordinate units of the Air Force are organized. This overview describes both the typical organization chain and USAF's Air and Space Expeditionary Force.

The **Department of Defense (DOD)** is a Cabinet agency headed by the Secretary of Defense. It was created in 1947 to consolidate pre-existing military agencies—the War Department and the Navy Department. Subordinate to DOD are the three military departments (Army, Navy, and Air Force), each headed by a civilian Secretary.

The Joint Chiefs of Staff (JCS) constitute the corporate military leadership of DOD. The Chairman and vice chairman of the JCS serve full time in their positions. The service Chiefs are the military heads of their respective services, although JCS responsibilities take precedence.

The **Department of the Air Force** is headed by the Secretary of the Air Force, who is supported by a staff called the Secretariat. The Chief of Staff, USAF, heads the Air Staff, and the military heads of the major commands report to the Chief of Staff.

Most Air Force units fall under a **major**

command, which has broad functional responsibilities. Major commands may be divided into **numbered air forces**.

The fundamental unit of the working Air Force is the wing. An objective wing contains an operations group, which includes aircrews, intelligence units, and others; a maintenance group, which includes maintenance squadrons; a mission support group, which includes such functions as civil engineers, logistics readiness, and security forces; and a medical group.

Most airmen are assigned to a **squadron**, which may comprise several **flights**.

In addition to these units, there are others, including centers, field operating agencies, and direct reporting units.

Air and Space Expeditionary Force

To relieve chronic optempo problems stemming from back-to-back operations, the Air Force developed an expeditionary concept initially called the Expeditionary Aerospace Force. The term EAF was supplanted by the term Air and Space Expeditionary Force (AEF). The term AEF also refers to a basic organizational unit. USAF groups its power projection and support forces

into 10 AEF "buckets of capability" operating in five pairs.

Initially, combat air forces (CAF) deployed for a 90-day AEF rotation, with mobility air forces (MAF) and low-density, high-demand (LD/HD) forces operating on longer deployments as needed. In 2004, USAF went to a basic 120-day rotation, while LD/HD forces normally deployed for 180 days. (USAF's LD/HD forces, including battle management, battlefield airmen, and reconnaissance assets, are in near constant use and rotate more frequently than most CAF and MAF elements.)

In late 2008, USAF began employing Tempo Bands (A-E) with different deployment-to-dwell ratios. For instance, CAF forces in Tempo Band A deployed on a 1:4 ratio—four months (120 days) deployed to 16 months dwell time. The other bands operated mostly on 180-day deployment cycles. In 2010, USAF began moving Tempo Band A forces into Tempo Band B, still utilizing a 1:4 ratio but on a 180-day deployment period, thus standardizing the deployment time for most airmen. The deploy-to-dwell ratio varies among the Tempo Bands: B at 1:4; C at 1:3; D at 1:2; and E at 1:1.

Current Air Force Leaders

Secretary of the Air Force
Air Force Chief of Staff
Chief Master Sergeant of the Air Force

Michael B. Donley Gen. Norton A. Schwartz CMSAF James A. Roy Oct. 17, 2008 Aug. 12, 2008

June 30, 2009

Date in Position

People 2011 USAF Almanac

USAF Total Force

			(As of Se	pt. 30, 2010)						Estimate
	FY02	FY03	FY04	FY05	FY06	FY07	FY08	FY09	FY10	FY11
Air Force active duty										
Officers	72,032	73,758	74,109	73,252	70,539	65,722	64,805	65,496	66,201	64,762
Enlisted	292,061	297,219	298,314	,	273,990	263,372	258,092	263,351	263,437	263,438
Cadets	4,158	4,085	4,193	4,327	4,424	4,401	4,482	4,561	4,558	4,000
Total Air Force active duty	368,251	375,062	376,616	353,696	348,953	333,495	327,379	333,408	334,196	332,200
Civilian personnel										
Direct hire (excluding technicians)	121.829	123,887	122,572	124,534	128,475	125,636	124,698	123,106	134.183	150,595
ANG technicians	20,319	20,906	21,703	22,731	21,997	22,409	22,353	22,391	22,657	22,731
AFRC technicians	8,288	8,287	9,538	9,407	9,427	9,127	8,857	9,147	10,068	10,782
Total Direct Hire Indirect hire	150,436 6,353	153,080 6,337	153,813 6,575	156,672 6,571	159,899 6,833	157,172 6,212	155,908 6,515	154,644 6,346	166,908 6,564	184,108 6,072
	0,333			,	,	•	,	,	•	•
Total civilian personnel	156,789	159,417	160,388	163,243	166,732	163,384	162,423	160,990	173,472	190,180
Air National Guard										
Officers (Selected Reserve)	13,928	13,700	13,633	13,672	13,782	13,992	14,115	14,326	14,389	15,838
Enlisted (Selected Reserve)	98,143	94,437	93,189	92,758	91,876	92,162	93,564	94,870	93,287	90,862
Total ANG	112,071	108,137	106,822	106,430	105,658	106,154	107,679	109,196	107,676	106,700
Air Force Reserve Command										
Officers (Selected Reserve)	17,295	16,804	16,723	16,676	16,678	16,199	15,169	14,753	14,560	15,588
Enlisted (Selected Reserve)	59,337	57,950	58,599	59,126	57,397	54,083	52,396	53,233	55,559	55,612
Total AFRC Selected Reserve	76,632	74,754	75,322	75,802	74,075	70,282	67,565	67,986	70,119	71,200
Officers (Individual Ready Reserve)	10,275	9,280	9,912	9,942	11,356	13,018	13,633	12,833	11,692	11,392
Enlisted (IRR)	30,820	27,724	27,095	31,377	33,548	36,831	35,668	30,349	28,863	27,482
Total AFRC IRR	41,095	37,044	37,007	41,319	44,904	49,849	49,301	43,182	40,555	38,874
Total AFRC	117,727	111,758	112,329	117,121	118,979	120,131	116,866	111,168	110,674	110,074
Total Ready Reserve	229,798	219,895	219,151	223,551	224,637	226,285	224,545	220,364	218,350	216,774

Armed Forces Manpower Trends, End Strength in Thousands

			(As of Sept	t. 30, 2010)						Estimate
	FY02	FY03	FY04	FY05	FY06	FY07	FY08	FY09	FY10	FY11
Active duty military										
Air Force Army Marine Corps Navy	368 487 174 383	375 499 178 382	377 500 178 373	354 493 180 363	349 505 180 350	334 522 187 338	327 544 199 332	333 553 203 329	334 566 202 328	332 569 202 329
Total	1,412	1,434	1,428	1,390	1,384	1,381	1,402	1,418	1,430	1,432
Guard and Reserve (Selected Res	erve)									
Air National Guard AFRC Army National Guard Army Reserve Marine Corps Reserve Naval Reserve	112 77 351 207 40 88	108 75 351 212 41 88	107 75 343 204 40 83	106 76 333 189 40 76	106 74 346 190 40 71	106 71 353 190 39 70	108 68 360 197 38 68	109 68 358 205 39 67	108 70 362 205 39 65	107 71 358 205 40 66
Total	875	875	852	820	827	829	839	846	849	847
Direct-hire civilian (full-time equiv	/alents)									
Air Force Army Navy/Marine Corps Defense agencies	150 207 184 108	153 206 186 104	154 208 183 105	157 213 179 105	160 220 174 104	157 221 176 105	156 230 178 108	155 247 186 115	167 260 195 120	184 250 196 126
Total	649	649	650	654	658	659	672	703	742	756

Active Duty Airmen by Rank

(As of Sept. 30, 2010)

Rank	Men	Women	Total
Officers			
General Lieutenant General Major General Brigadier General Colonel Lieutenant Colonel Major Captain First Lieutenant Second Lieutenant	12 40 93 144 3,261 8,971 11,893 18,653 5,477 5,294	0 1 11 14 429 1,319 2,502 4,944 1,632 1,511	12 41 104 158 3,690 10,290 14,395 23,597 7,109 6,805
Total		•	•
Total	53,838	12,363	66,201
Enlisted			
Chief Master Sergeant of the Air Force	1	0	1
Chief Master Sergeant	2,339	269	2,608
Senior Master Sergeant	4,514	694	5,208
Master Sergeant Technical Sergeant	22,420 33,704	4,025 8.144	26,445 41,848
Staff Sergeant	55,623	14,549	70,172
Senior Airman	39,028	10,267	49,295
Airman First Class	42,094	10,267	52,462
Airman	5,095	1,130	6,225
Airman Basic	7,673	1,500	9,173
Total 2	212,491	50,946	263,437
Academy Cadets	3,592	966	4,558
Total Personnel 2	269,921	64,275	334,196

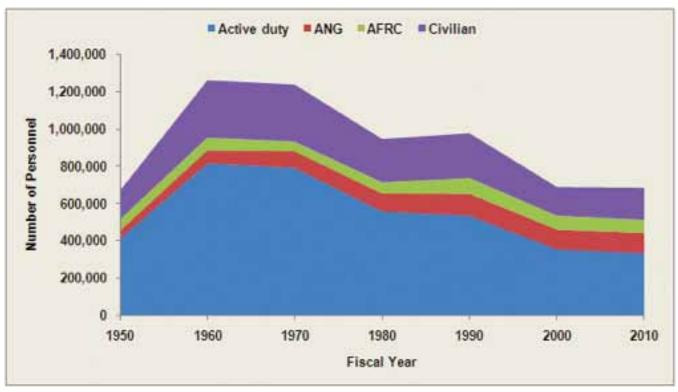


Number and Percentage of Active Duty Airmen by Gender

	1950	1960	1970	1980	1990	2000	2010
Officers							
Male	55,474	126,014	125,136	89,156	86,714	57,204	53,838
Percentage	97.3%	97.2%	96.4%	91.3%	86.7%	82.9%	81.3%
Female	1,532	3,675	4,667	8,493	13,331	11,819	12,363
Percentage	2.7%	2.8%	3.6%	8.7%	13.3%	17.1%	18.7%
Total Officers	57,006	129,689	129,803	97,649	100,045	69,023	66,201
Enlisted							
Male	350,489	679,412	652,559	399,517	374,385	231,620	212,491
Percentage	98.9%	99.2%	98.6%	86.8%	86.0%	80.8%	80.7%
Female	3,782	5,651	8,987	60,803	60,803	55,011	50,946
Percentage	1.1%	0.8%	1.4%	13.2%	14.0%	19.2%	19.3%
Total Enlisted	354,271	685,063	661,546	460,320	435,188	286,631	263,437
Cadets							
Male	0	1,949	4,144	3,907	3,817	3,617	3,592
Percentage	0%	100%	100%	88.6%	87.3%	84.6%	78.8%
Female	0	0	0	504	553	658	966
Percentage	0%	0%	0%	11.4%	12.7%	15.4%	21.2%
Total Cadets	0	1,949	4,144	4,411	4,370	4,275	4,558

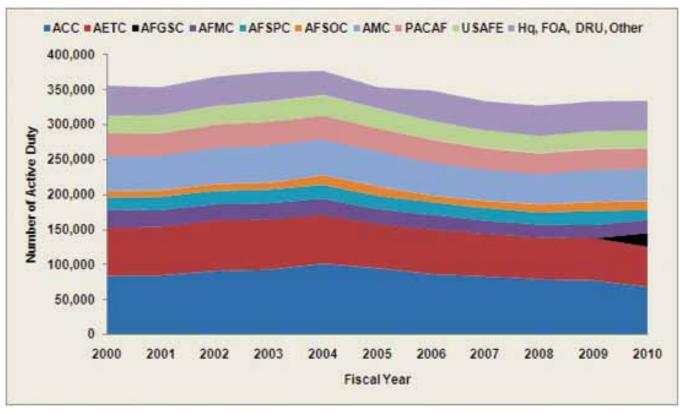
	Active Duty Airmen by Region												
Regions	1950	1960	1970	1980	1990	2000	2010						
US and its territories	341,999	633,255	564,701	445,876	418,004	291,241	277,123						
Europe	24,531	104,899	72,937	76,788	69,296	32,901	30,963						
East Asia and Pacific	36,850	50,751	140,063	32,273	33,581	22,049	12,649						
Africa, Near East, South Asia	1,491	11,160	608	674	376	8,972	891						
Western Hemisphere	6,266	14,106	5,348	2,211	2,356	345	339						
Other	140	581	7,692	147	11,620	146	12,231						
Total	411,277	814,752	791,349	557,969	535,233	355,654	334,196						
Note: Airmen deployed to Afghanistan and	I Iraq are included in I	home station regions	or under other.										

Total Force Over Time



Note: Data for 1950 and 1960 as of June 30; data for other years as of Sept. 30. Sources: Air Force Magazine's "USAF Almanac," various years; US Census Bureau, "Statistical Abstract of the United States"; "Department of Defense Selected Manpower Statistics," various years.

Active Duty Airmen by Active Duty Major Command



Note: Data for 1950 and 1960 as of June 30; data for other years as of Sept. 30.

Personnel Strength by Commands, FOAs, and DRUs

(As of Sept. 30, 2010)

	Military	Civilian	Total
Active Duty Major Commands	,		
Air Combat Command	68,252	9,622	77,874
Air Education and Training Command	57,639	15,352	72,991
Air Force Global Strike Command	19,321	2,508	21,829
Air Force Materiel Command	19,220	63,205	82,425
Air Force Space Command	13,896	7,678	21,574
Air Force Special Operations Command	12,706	1,721	14,427
Air Mobility Command	45,840	9,719	55,559
Pacific Air Forces	29,381	8,072	37,453
US Air Forces in Europe	25,534	6,250	31,784
Total Major Commands	291,789	124,127	415,916
Field On another Assessing (FOAs)			
Field Operating Agencies (FOAs)	0	45	00
Air Force Agency for Modeling and Simulation	8	15	23
Air Force Audit Agency	0	717	717
Air Force Center for Engineering and the Environment	38	528	566
Air Force Civil Engineer Support Agency	86	144	230
Air Force Cost Analysis Agency	29	100	129
Air Force Financial Services Center	347	99	446
Air Force Flight Standards Agency	129	52	181
Air Force Historical Research Agency	0	58	58
Air Force Inspection Agency	96	37	133
Air Force Intelligence Analysis Agency	67	46	113
Air Force Intel, Surveillance, & Reconnaissance Agency		2,269	14,347
Air Force Legal Operations Agency	483	260	743
Air Force Logistics Management Agency	28	15	43
Air Force Manpower Agency	161	317	478
Air Force Medical Operations Agency	198	139	337
Air Force Medical Support Agency	172	59	231
Air Force Office of Special Investigations	1,543	636	2,179
Air Force Operations Group	57	0	57
Air Force Personnel Center	758	1,358	2,116
Air Force Personnel Operations Agency	10	67	77
Air Force Petroleum Agency	29	68	97
Air Force Public Affairs Agency	230	28	258
Air Force Real Property Agency	0	97	97
Air Force Review Boards Agency	8	59	67
Air Force Safety Center	48	76	124
Air Force Security Forces Center	331	44	375
Air Force Services Agency	65	185	250
Air Force Weather Agency	951	298	1,249
Air National Guard Readiness Center	82	610	692
Total FOAs	18,032	8,381	26,413
Direct Reporting Units (DRUs)			
Air Force District of Washington	4,212	1,443	5,655
Air Force Operational Test & Evaluation Center	377	197	574
US Air Force Academy (excluding cadets)	2,253	1,464	3,717
Total DRUs	6,842	3,104	9,946
Other	0.00		
Hq. USAF	2,087	1,655	3,742
Other	10,888	36,205	47,093
USAFA Cadets	4,558	0	4,558
Total Other	17,533	37,860	53,393
Total Strength	334,196	173,472	507,668
		,	

(As of Sept. 30, 2010)									
Year	Number	Year	Number						
1907	3	1973	691,182						
1908	13	1974	643,970						
1909	27	1975	612,751						
1910	11	1976	585,416						
1911	23	1977	•						
1912	51	1978							
1913	114	1979							
1914	122	1980	•						
1915	208	1981	570,302						
1916	311	1982	•						
1917	1,218	1983	·						
1918	195,023	1984 1985	, -						
1919 1920	25,603 9,050	1986							
1921	11,649	1987							
1922	9,642	1988							
1923	9,441	1989	•						
1924	10,547	1990							
1925	9,670	1991	510,432						
1926	9,674	1992							
1927	10,078	1993							
1928	10,549	1994							
1929	12,131	1995	400,409						
1930	13,531	1996	389,001						
1931	14,780	1997	377,385						
1932	15,028	1998	367,470						
1933	15,099	1999	360,590						
1934	15,861	2000	•						
1935	16,247	2001	353,571						
1936	17,233	2002	*						
1937	19,147	2003							
1938	21,089	2004	•						
1939	23,455	2005	*						
1940 1941	51,165	2006							
1942	152,125 764,415	2008	*						
1943	2,197,114	2009	*						
1944	2,372,292	2010							
1945	2,282,259	2011	332,200						
1946	455,515		,						
1947	305,827								
1948	387,730								
1949	419,347								
1950	411,277								
1951	788,381								
1952	983,261								
1953	977,593								
1954	947,918								
1955	959,946								
1956	909,958								
1957	919,835 871,156								
1958 1959	•								
1959	840,435 814,752								
1961	821,151								
1962	884,025								
1963	869,431								
1964	856,798								
1965	824,662								
1966	887,353								
1967	897,494								
1968	904,850								
1969	862,353								
1970	791,349								
1971	755,300								
1972	725,838								
2011 nu	mber is an estimat	e.							

Active Duty Personnel Strength

Budgets 2011 USAF Almanac

Terms Explained

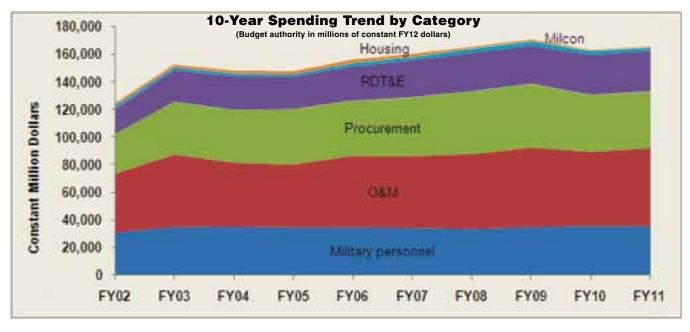
Funding levels can be expressed in several ways. **Budget authority** is the value of new obligations that the federal government is authorized to incur. These include some obligations to be met in later years. Figures can also be expressed in **outlays** (actual expenditures, some of which are covered by amounts that were authorized in previous years).

Another difference concerns the value of money. When funding is in **current** or **then-year** dollars, no adjustment for inflation has taken place. This is the actual amount of dollars that has been or is to be spent, budgeted, or forecast. When funding is expressed in **constant dollars**, or **real dollars**, the effect of inflation has been factored out to make direct comparisons between budget years possible. A specific

year, often the present one, is chosen as a baseline for constant dollars.

Normally, Congress first authorizes payment, then appropriates it. **Authorization** is an act of Congress that establishes or continues a federal program or agency and sets forth guidelines to which it must adhere. **Appropriation** is an act of Congress that enables federal agencies to spend money for specific purposes.

		A			0 W	.						
(D.	Air Force Budget—A 10-Year Perspective (Budget authority in millions of current and constant FY12 dollars; excludes costs of the Global War on Terror.)											
· ·	_	•						·	E)/40	5 1/4.4		
Current dollars	FY02	FY03	FY04	FY05	FY06	FY07	FY08	FY09	FY10	FY11		
Military personnel	\$24,751	\$28,732	\$29,681	\$30,344	\$31,398	\$31,789	\$32,180	\$33,482	\$34,835	\$34,975		
Operation & maintenance	34,364	43,254	39,252	39,752	46,709	48,237	52,225	55,229	52,313	55,913		
Procurement	23,229	31,380	32,460	35,117	35,989	39,542	43,816	44,182	40,027	40,785		
RDT&E	14,519	18,825	20,290	20,551	22,220	24,566	26,630	26,289	28,175	28,440		
Military construction	1,806	1,634	1,831	1,499	2,183	2,328	3,089	3,102	2,845	2,555		
Family housing	1,374	1,536	1,441	1,680	2,086	1,900	1,001	1,087	569	569		
Rev. & mgmt. funds	292	31	690	-667	1,252	666	-934	251	79	84		
Trust & receipts	-108	-147	-110	-359	-180	-80	-96	-96	-136	-138		
Total	\$100,228	\$125,245	\$125,536	\$127,918	\$141,657	\$148,947	\$157,909	\$163,526	\$158,707	\$163,183		
On antont dollars												
Constant dollars	ФОО 7 47	#04.000	#05.005	#04.000	Φ04.704	ФО4 ОСТ	COO 44C	#04.000	COL 242	ФОГ 400		
Military personnel	\$30,747	\$34,890	\$35,095	\$34,699	\$34,791	\$34,265	\$33,416	\$34,908	\$35,747	\$35,430		
Operation & maintenance	42,689	52,524	46,411	45,457	51,756	51,994	54,231	57,581	53,682	56,640		
Procurement RDT&E	28,856	38,105	38,381	40,157	39,878	42,621	45,499	46,064	41,074	41,315		
	18,036	22,860	23,991	23,500	24,621	26,479	27,653	27,409	28,912	28,810		
Military construction	2,244	1,984	2,165	1,714	2,419	2,509	3,208	3,234	2,919	2,588		
Family housing	1,707	1,865 38	1,704 816	1,921 -763	2,311	2,048 718	1,040 -970	1,133 262	584 81	576 85		
Rev. & mgmt. funds	363 -134	-179	-130	-/63	1,387 -199	-86	-100	-100	-140	-140		
Trust & receipts	-											
Total	\$124,508	\$152,087	\$148,433	\$146,276	\$156,964	\$160,547	\$163,975	\$170,490	\$162,860	\$ 100,3U4		
Percentage real growth												
Military personnel	16.2	13.5	0.6	-1.1	0.3	-1.5	-2.5	4.5	2.4	-0.9		
Operation & maintenance	15.3	23.0	-11.6	-2.1	13.9	0.5	4.3	6.2	-6.8	5.5		
Procurement	3.7	32.1	0.7	4.6	-0.7	6.9	6.8	1.2	-10.8	0.6		
RDT&E	0.0	26.7	4.9	-2.0	4.8	7.5	4.4	-0.9	5.5	-0.4		
Military construction	26.1	-11.6	9.1	-20.8	41.1	3.7	27.8	0.8	-9.7	-11.3		
Housing	24.8	9.3	-8.7	12.8	20.3	-11.4	-49.2	9.0	-48.5	-1.3		
Total	10.2	22.2	-2.4	-1.5	7.3	2.3	2.1	4.0	-4.5	5.0		
Numbers do not add due to round				110			_,,			210		



Defense Budget Authority (\$ billions)

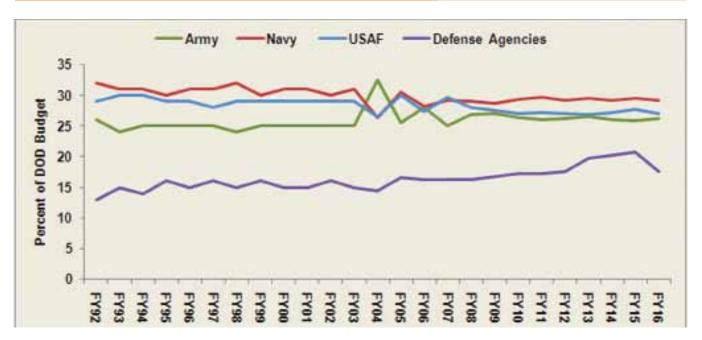
				Planned			
	2010	2011	2012	2013	2014	2015	2016
No War Costs, Current dollars							
	\$527.9	\$526.1	\$553.1	\$570.7	\$586.4	\$598.2	\$610.6
No War Costs, Constant FY 2012 dollars							
	\$541.7	\$532.9	\$553.1	\$563.3	\$567.2	\$567.0	\$567.2
With War Costs, Current dollars				****			
	\$690.2	\$685.1	\$670.9	\$620.7	\$636.4	\$648.2	\$660.6
With War Costs, Constant FY 2012 dollars							
	\$708.3	\$694.0	\$670.9	\$612.6	\$615.6	\$614.4	\$613.7

Defense Outlays (\$ billions)

Current dollars	2010	2011	2012	Planned 2013	2014	2015	2016
	\$663.7	\$733.9	\$701.6	\$643.0	\$632.5	\$639.0	\$646.4
Constant FY 2012 dollars							
	\$681.1	\$743.4	\$701.6	\$634.6	\$611.8	\$605.7	\$600.5

Service and Agency Shares of Total DOD Budget (Budget authority in billions of constant FY12 dollars)

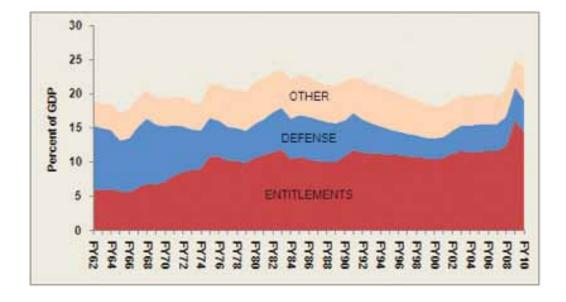
				Planned			
Dollars	2010	2011	2012	2013	2014	2015	2016
Air Force	146.1	145.1	150.0	151.1	154.4	156.9	153.8
Army	142.4	138.6	144.9	149.3	147.9	146.6	148.6
Navy/Marine Corps	159.4	157.6	161.4	166.1	165.2	167.1	165.5
Defense agencies	93.9	91.7	96.8	111.6	114.7	117.3	99.3
Total	541.7	532.9	553.1	563.3	567.2	567.0	567.2
Percentages							
Air Force	27.0%	27.2%	27.1%	26.8%	27.2%	27.7%	27.1%
Army	26.3%	26.0%	26.2%	26.5%	26.1%	25.9%	26.2%
Navy/Marine Corps	29.4%	29.6%	29.2%	29.5%	29.1%	29.5%	29.2%
Defense agencies	17.3%	17.2%	17.5%	19.8%	20.2%	20.7%	17.5%



Federal Budget Outlay Categories

Percentages of GDP

Year	Total Outlays	Deficit/ Surplus	Entitlements	Defense	Year	Total Outlays	Deficit/ Surplus	Entitlements	Defense
1962	18.8	1.0	6.1	9.3	1987	21.6	3.6	10.2	6.1
1963	18.6	0.7	6.0	9.0	1988	21.3	3.8	10.1	5.8
1964	18.5	1.0	6.1	8.6	1989	21.2	3.8	10.1	5.6
1965	17.2	0.2	5.8	7.4	1990	21.9	4.8	10.9	5.2
1966	17.8	0.4	5.7	7.8	1991	22.3	5.4	11.8	5.4
1967	19.4	1.6	6.3	8.9	1992	22.1	5.5	11.5	4.8
1968	20.5	3.2	6.9	9.5	1993	21.4	4.6	11.3	4.4
1969	19.4	0.1	6.8	8.7	1994	21.0	3.7	11.3	4.0
1970	19.3	0.9	7.2	8.1	1995	20.6	3.1	11.1	3.7
1971	19.5	2.4	8.1	7.3	1996	20.2	2.3	11.1	3.4
1972	19.6	2.2	8.6	6.7	1997	19.5	1.3	10.9	3.3
1973	18.7	1.2	8.9	5.9	1998	19.1	0.3	10.9	3.1
1974	18.7	0.5	9.1	5.6	1999	18.5	0.0	10.6	3.0
1975	21.3	3.5	10.9	5.6	2000	18.2	0.9	10.5	3.0
1976	21.4	4.0	10.9	5.2	2001	18.2	0.3	10.7	3.0
1977	20.7	2.5	10.3	4.9	2002	19.1	3.0	11.3	3.3
1978	20.7	2.5	10.3	4.7	2003	19.7	4.9	11.7	3.7
1979	20.2	1.6	9.9	4.7	2004	19.6	4.9	11.5	3.9
1980	21.7	2.7	10.7	4.9	2005	19.9	4.0	11.6	4.0
1981	22.2	2.4	11.1	5.2	2006	20.1	3.3	11.7	3.9
1982	23.1	3.7	11.5	5.8	2007	19.6	2.5	11.7	3.9
1983	23.5	6.0	11.9	6.1	2008	20.7	4.5	12.4	4.3
1984	22.2	4.8	10.5	5.9	2009	25.0	11.0	16.2	4.7
1985	22.8	5.3	10.8	6.1	2010	23.8	9.4	14.4	4.7
1986	22.5	5.4	10.5	6.2					



Source: "The Budget and Economic Outlook: Fiscal Years 2011-2021," Congressional Budget Office, January 2011.

Where To Find Budget Data

Congressional Budget Office

http://www.cbo.gov/

■ Publications>>By Subject>>Budget and Economic Information>>Budget and Economic Outlook

Defense Department Comptroller

http://comptroller.defense.gov/index.html

- Budget materials by fiscal year
- Links to budget pages for each service

Office of Management and Budget

http://www.whitehouse.gov/omb/

- The Budget (current fiscal year, including appendices and historical tables)
- Links to past budgets (via GPO Access)

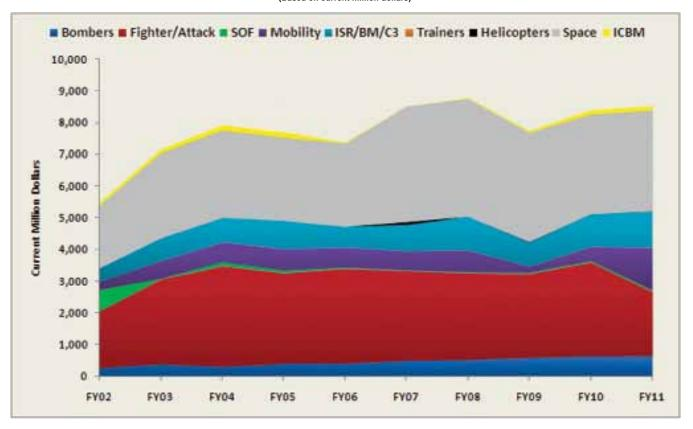
Government Printing Office (GPO) Access to Budget

http://www.gpoaccess.gov/usbudget/browse.html

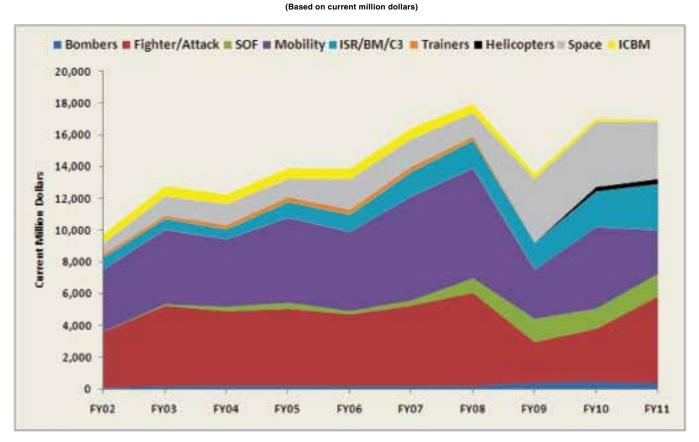
■ Current and historical budget documents through Clinton Administration

10 Years of RDT&E Funding for USAF Major Programs by Category

(Based on current million dollars)



10 Years of Procurement Funding for USAF Major Programs by Category



Equipment 2011 USAF Almanac

Aircraft Total Active Inventory (TAI)

(As of Sept. 30, 2010)

	Active	ANG	AFRC	Total Force		Active	ANG	AFRC	Total Force
Bomber	7101170	71110	7.110	101411 1 0100	Tanker	7101170	7	7	10141110100
B-1	65			65	Tanker	0			0
B-2	20			20	HC-130J	2	_		2
B-52	65		9	74	HC-130N	3	6	1	10
Total	150		9	159	HC-130P	16	3	4	23
	150		9	159	KC-10	59			59
Fighter/Attack					KC-135E				0
A-10A	21		21	42	KC-135R	153	146	64	363
A-10C	163	106	23	292	KC-135T	30	24		54
F-15C	101	121		222	Total	263	179	69	511
F-15D	13	19		32	Transport				
F-15E	213			213			00	06	50
F-16C	471	321	49	841	C-5A	00	33	26	59
F-16D	112	47	4	163	C-5B	30		16	46
F-22A	158			158	C-5C	2			2
F-35	4			4	C-5M	4			4
Total	1,256	614	97		C-9C			3	3
		014	91	1,967	C-12C	15			15
Special Ops For	ces				C-12D	6			6
AC-130H	8			8	C-12F	2			2
AC-130U	17			17	C-12J	4			4
CV-22	16			16	C-17	187	9	9	205
E/MC-130E	2		10	12	C-20B	5			5
MC-130H	20			20	C-20C	3			3
MC-130P	23	4		27	C-20E	1			1
MC-130W	12	•		12	C-20H	2			2
Total	98	4	10	112	C-21	35	21		56
	90	4	10	112		33			
ISR/BM/C3					C-27J	4	5		5
E-3B	22			22	C-32	4	2		6
E-3C	9			9	C-37A	10			10
E-4	4			4	C-37B	1			1
E-8A		1		1	C-38A		2		2
E-8C		17		17	C-40	4	3	3	10
E-9A	2			2	C-130E	39	6		45
EC-130H	14			14	C-130H	61	123	84	268
EC-130J	• •	3		3	C-130J	40	26	8	74
MC-12W	37	0		37	LC-130H		10		10
MQ-12VV	138	26		174	NC-130H	1			1
MQ-9		36			VC-25	2			2
	48	6		54	Total	458	240	149	847
NC-135W	1			1		.00			
OC-135	2			2	Helicopter				
RC-26		11		11	HH-60	68	17	15	100
RC-135S	3			3	TH-1H	27			27
RC-135U	2			2	UH-1H	3			3
RC-135V	8			8	UH-1N	62			62
RC-135W	9			9	Total	160	17	15	192
RQ-4A	8			8	Trainer				
RQ-4B	17			17	T-1	177			177
TC-130H	1			1	T-6	345			345
TC-135S	1			1	T-38A				
TC-135W	2			2		28			28
TU-2	5			5	(A)T-38B	6			6
U-2	27			27	T-38C	400			400
WC-130H	21	6	4	10	T-41	4			4
		0			T-43	3			3
WC-130J	0		10	10	T-51	3			3
WC-135W	2			2	UV-18	3			3
Total	362	80	14	456	Gliders	31			31
					Total	1,000			1,000
						•			

Total active inventory (TAI): aircraft assigned to operating forces for mission, training, test, or maintenance. Includes primary, backup, and attrition reserve aircraft.

Total Number of Aircraft in Service Over Time

(As of Sept. 30, 2010)

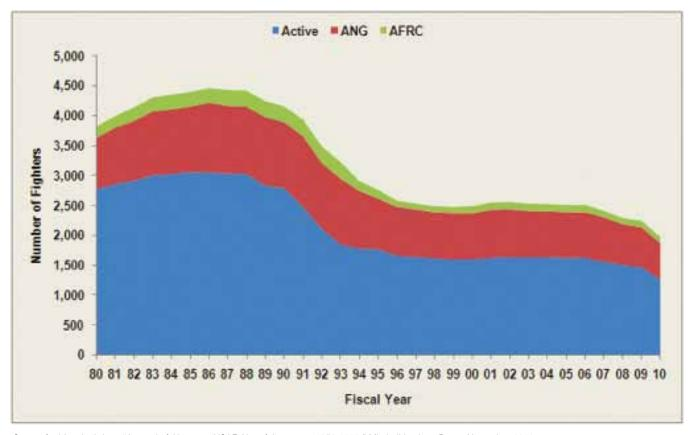
Type of Aircraft—Active	FY01	FY02	FY03	FY04	FY05	FY06	FY07	FY08	FY09	FY10
Bomber	181	183	173	172	173	172	173	153	154	150
Fighter/Attack	1,619	1,631	1,628	1,627	1,622	1,619	1,552	1,496	1,468	1,256
Special Ops Forces	107	102	101	99	98	103	100	94	89	98
ISR/BM/C3	136	139	134	132	134	137	266	292	320	362
Tanker	330	322	325	301	285	278	277	262	260	263
Transport	546	538	530	516	525	529	454	449	452	458
Helicopter	126	126	129	160	169	160	160	170	159	160
Trainer	1,293	1,346	1,308	1,277	1,267	1,284	1,111	1,074	1,114	1,000
Total Active Duty	4,338	4,387	4,328	4,284	4,273	4,282	4,093	3,990	4,016	3,747
Type of Aircraft—ANG										
Bomber	18	0	0	0	0	0	0	0	0	0
Fighter/Attack	804	798	777	771	764	765	746	687	664	614
Special Ops Forces	4	4	4	4	4	4	4	4	4	4
ISR/BM/C3	8	7	7	24	26	29	28	45	45	80
Tanker Transport	230 279	240 283	236 271	243 266	252 249	260 245	235 258	215 244	182 241	179 240
Transport Helicopter	18	203 18	17	18	18	18	18	18	17	17
Total ANG	1,361	1,350	1,312	1,326	1,313	1,321	1,289	1,213	1,153	1,134
	1,001	1,000	1,012	1,020	1,010	1,021	1,200	1,210	1,100	1,104
Type of Aircraft—AFRC	0	0	0	0	0	0	0	0	0	0
Bomber Fighter/Attack	9 122	9 122	9 121	9 120	9 120	9 120	9 104	9 103	9 108	9 97
Fighter/Attack Special Ops Forces	14	14	14	14	14	14	104	103	14	10
ISR/BM/C3	14	16	20	20	20	17	17	11	11	14
Tanker	79	78	76	81	89	89	85	69	69	69
Transport	184	184	175	149	133	146	152	149	149	149
Helicopter	23	23	18	15	15	15	15	15	15	15
Total AFRC	445	446	433	408	400	410	396	370	375	363
Total Force	6,144	6,183	6,073	6,018	5,986	6,013	5,778	5,573	5,544	5,244

ICBMs and Spacecraft in Service Over Time										
(As of Sept. 30, 2010)										
Type of System	FY01	FY02	FY03	FY04	FY05	FY06	FY07	FY08	FY09	FY10
Minuteman III	500	500	500	500	500	450	450	450	450	450
Peacekeeper	50	50	23	6	0	0	0	0	0	0
Total ICBMs	550	550	523	506	500	450	450	450	450	450
AEHF										1
DMSP	2	2	2	2	2	2	2	2	2	2
DSCS	5	5	10	11	9	9	9	9	9	8
DSP (classified)										
GPS	27	28	28	30	29	30	30	30	30	31
Milstar	3	4	5	5	5	5	5	5	5	5
SBIRS									2*	4*
SBSS										1
WGS									2	3
Total Satellites	37	39	45	48	45	46	46	46	50	55

AEHF: Advanced Extremely High Frequency; **DMSP:** Defense Meteorological Satellite Program; **DSCS:** Defense Satellite Communications System; **DSP:** Defense Support Program; **GPS:** Global Positioning System; **SBIRS:** Space Based Infrared System; **SBSS:** Space Based Surveillance System; **WGS:** Wideband Global SATCOM As of FY02, satellite data show the number of satellites that are primary mission capable. *Highly elliptical orbit (HEO) payloads.

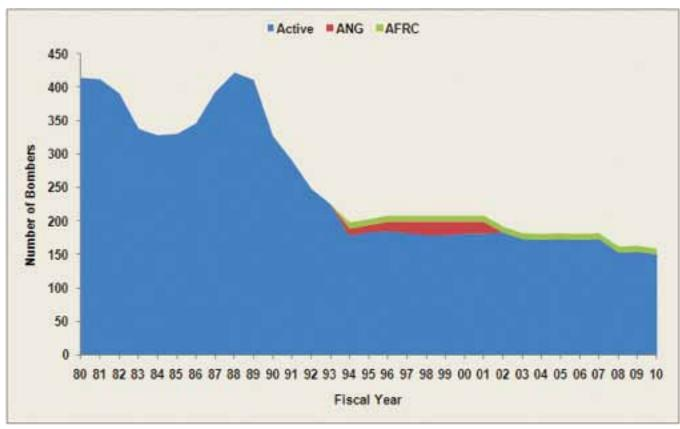
Tactical Aircraft Flying Hours per Crew per Month (As of Sept. 30, 2010)										
	FY01	FY02	FY03	FY04	FY05	FY06	FY07	FY08	FY09	FY10
Active Duty	15.9	17.2	17.1	16.9	15.3	16.0	15.9	14.4	17.0	19.4
ANG	10.5	10.5	10.6	10.6	10.6	10.6	10.0	9.0	9.0	8.5
AFRC	11.0	13.7	16.1	10.9	11.6	17.5	12.5	14.4	14.1	14.9

Fighters Over Time



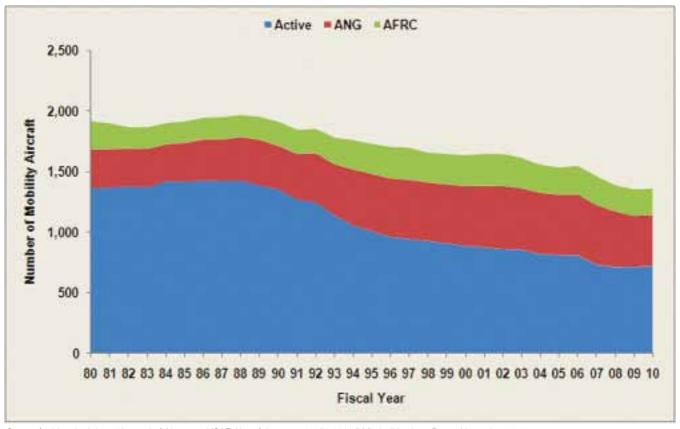
Source for historical data: "Arsenal of Airpower: USAF Aircraft Inventory, 1950-2009," Mitchell Institute Press, November 2010.

Bombers Over Time



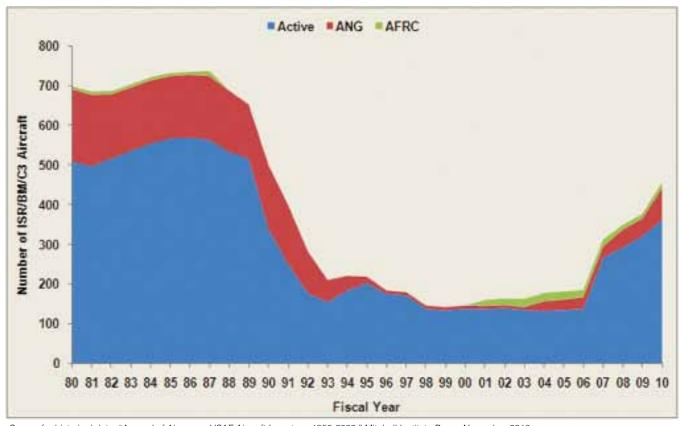
Source for historical data: "Arsenal of Airpower: USAF Aircraft Inventory, 1950-2009," Mitchell Institute Press, November 2010.

Mobility Aircraft Over Time



Source for historical data: "Arsenal of Airpower: USAF Aircraft Inventory, 1950-2009," Mitchell Institute Press, November 2010.

ISR/BM/C3 Aircraft Over Time



Source for historical data: "Arsenal of Airpower: USAF Aircraft Inventory, 1950-2009," Mitchell Institute Press, November 2010.

Aircraft Age (As of Sept. 30, 2010)

					(As	of Sept. 30, 201	0)				
Years	0-3	3-6	6-9	9-12	12-15	15-18	18-21	21-24	24+	Total	Average
Active	Duty Fle	et e									
	Duty 1 K								101	104	20.6
A-10 B-1								65	184	184 65	28.6 23.1
B-2					7	9	3	1		20	16.1
B-52								00	65	65	48.8
C-5 (K)C-10							1	29 11	7 47	36 59	24.3 25.7
C-12	30	1	4	2				4	23	64	14.4
C-17	37	35	42	31	19	19	4	0		187	8.1
C-20 C-21						1	1	9	35	11 35	21.7 25.7
(V)C-25							2		00	2	19.9
C-32				2	2					4	12.0
C-37 C-40	2	2	3 2	6						11 4	8.2 6.6
C-130	28	10	1	4		15	20	22	159	259	30.1
C-135									213	213	48.6
CV-22	9	7							01	16	2.6
E-3 E-4									31 4	31 4	30.8 36.3
E-9A									2	2	35.5
F-15C-D							1	26	87	114	26.5
F-15E F-16		1	10 13	16	18	35 149	104 272	48 82	34	213 583	18.4 18.9
F-16 F-22	64	72	21	14 1	10	149	212	62	34	158	3.6
F-35	4			•						4	1.1
H-1				_		_			92	92	38.8
H-60 MQ-1	69	69		5	1	5	37	10	10	68 138	20.4 TK
MQ-9	38	9	1							48	1.7
RQ-4	14	9	2							25	3.0
T-1	0.4	400	07	0.4	57	99	21			177	15.9
T-6 T-38	94	130	87	34					434	345 434	4.9 43.2
T-41									4	4	41.1
T-43									3	3	36.3
T-51		3					4	0	00	3	5.1
U-2 UV-18					1		1	8	23 2	32 3	27.2 26.5
Gliders			30		•	1				31	8.7
Total	389	348	216	115	105	333	467	315	1,459	3,747	23.0
Percent	10.4%	9.3%	5.8%	3.1%	2.8%	8.9%	12.5%	8.4%	38.9%		
Air Nat	tional G	uard Fle	et								
A-10									106	106	29.9
C-5									33	33	38.8
C-17			8		1			_		9	7.2
C-21						0	2	2	19	21	25.4
(R)C-26 C-27J	5					9	2			11 5	16.3 na
C-32	_		2							5 2	7.2
C-38					2					2	12.5
C-40 C-130	1	7	3 10	11	22	31	28	9	68	3 187	7.3 21.3
C-135		,	10			01	20	J	170	170	49.3
E-8		1	5	7	4		1			18	10.5
F-15C-D F-16				2	3	43	80	41 207	99 33	140 368	26.7 21.1
H-60				2	3	7	80	10	33	17	19.7
MQ-1	36					•				36	na
MQ-9	6	_								6	na
Total Percent	48 4.2%	8 0.7%	28 2.5%	20 1.8%	32 2.8%	90 7.9%	111 9.8%	269 23.7%	528 46.6%	1,134	27.2
					2.0 /0	7.576	3.0 /0	20.7 /0	40.070		
	rce Rese	erve Con	nmand F	leet							
A-10									44	44	29.9
B-52 C-5								15	9 27	9 42	48.6 32.7
C-9								10	3	3	35.5
C-17		8		1						9	5.7
C-40	1	2	_		_	10	4.0	0.5	00	3	3.2
C-130 C-135		7	7	4	6	18	16	25	38 64	121 64	22.4 49.1
F-16							1	50	2	53	22.8
H-60							15			15	19.7
Total	0.00/	17	7	5	1 70/	18	32	90	187	363	29.8
Percent	0.3%	4.7%	1.9%	1.4%	1.7%	5.0%	8.8%	24.8%	51.5%		



USAF Aircraft Tail Markings

Code	Unit and Location	Code	Unit and Location
AC	177th FW (ANG), Atlantic City Arpt., N.J.	JZ	159th FW (ANG), NAS JRB New Orleans
AF	USAF Academy, Colo.	KC	442nd FW (AFRC), Whiteman AFB, Mo.
AK	3rd Wing (PACAF), JB Elmendorf-Richardson, Alaska	KS	45th AS (AETC), Keesler AFB, Miss.
	354th FW (PACAF), Eielson AFB, Alaska	LA	2nd BW (AFGSC), Barksdale AFB, La.
	176th Wing (ANG), Kulis ANGB, Alaska	LF	56th FW (ACC), Luke AFB, Ariz.
AL	187th FW (ANG), Montgomery Regional Arpt., Ala.	LI	106th RQW (ANG), F. S. Gabreski Arpt., N.Y.
AT	Tucson Arpt., Ariz.	LN	48th FW (USAFE), RAF Lakenheath, UK
ΑV	31st FW (USAFE), Aviano AB, Italy	MA	104th FW (ANG), Barnes Arpt., Mass.
ΑZ	162nd FW (ANG), Tucson Arpt., Ariz.	MD	175th Wing (ANG), Martin State Arpt., Md.
ВВ	9th RW (ACC), Beale AFB, Calif.	MI	127th Wing (ANG), Selfridge ANGB, Mich.
	Det. 2, 53rd Wing (ACC), Beale AFB, Calif.	MM	341st MW (AFGSC), Malmstrom AFB, Mont.
вс	110th FW (ANG), W. K. Kellogg Arpt., Mich.	MN	133rd AW (ANG), MinnSt. Paul Arpt./ARS
BD	917th Wing (AFRC), Barksdale AFB, La.		148th FW (ANG), Duluth Arpt., Minn.
CA	129th RQW (ANG), Moffett Field, Calif.	МО	366th FW (ACC), Mountain Home AFB, Idaho
	144th FW (ANG), Fresno Yosemite Arpt., Calif.	MT	5th BW (AFGSC), Minot AFB, N.D.
	163rd RQS (ANG), March ARB, Calif.		91st MW (AFGSC), Minot AFB, N.D.
СВ	14th FTW (AETC), Columbus AFB, Miss.	NM	150th FW (ANG), Kirtland AFB, N.M.
CH	432nd Wing (ACC), Creech AFB, Nev.	NY	174th RQS (ANG), Hancock Fld., N.Y.
co	140th Wing (ANG), Buckley AFB, Colo.	OF	55th Wing (ACC), Offutt AFB, Neb.
CR	302nd AW (AFRC), Peterson AFB, Colo.	ОН	178th FW (ANG), Springfield-Beckley Arpt., Ohio
CT	103rd AW (ANG), Bradley Arpt., Conn.		179th AW (ANG), Mansfield Lahm Arpt., Ohio
D	100th ARW (USAFE), RAF Mildenhall, UK		180th FW (ANG), Toledo Express Arpt., Ohio
DC	113th Wing (ANG), JB Andrews-NAF Washington, Md.	ок	137th ARW (ANG), Will Rogers World Arpt., Okla.
DM	355th FW (ACC), Davis-Monthan AFB, Ariz.		138th FW (ANG), Tulsa Arpt., Okla.
	355th Wing (ACC), Davis-Monthan AFB, Ariz.		552nd ACW (ACC), Tinker AFB, Okla.
DR	943rd RQG (AFRC), Davis-Monthan AFB, Ariz.	os	51st FW (PACAF), Osan AB, South Korea
DY	7th BW (ACC), Dyess AFB, Tex.	ОТ	53rd Wing (ACC), Eglin AFB, Fla.
	337th TES, 53rd Wing (ACC), Dyess AFB, Tex.		422nd TES (ACC), Nellis AFB, Nev.
ED	412th TW (AFMC), Edwards AFB, Calif.		49th TES (ACC), Barksdale AFB, La.
EF	147th RQG (ANG), Ellington Fld., Tex.		Det. 4, 53rd Wing (ACC), Creech AFB, Nev.
EL	28th BW (ACC), Ellsworth AFB, S.D.	PA	111th FW (ANG), Willow Grove ARS, Pa.
EN	80th FTW (AETC), Sheppard AFB, Tex.	RA	12th FTW (AETC), Randolph AFB, Tex.
ET	46th TW (AFMC), Eglin AFB, Fla.	RS	86th AW (USAFE), Ramstein AB, Germany
FC	336th TRG (AETC), Fairchild AFB, Wash.	SA	149th FW (ANG), Lackland AFB, Tex.
FE	90th MW (AFGSC), F. E. Warren AFB, Wyo.	SC	169th FW (ANG), McEntire ANGS, S.C.
FF	1st FW (ACC), JB Langley-Eustis, Va.	SD	114th FW (ANG), Joe Foss Fld., S.D.
	192nd FW (ANG), JB Langley-Eustis, Va.	SJ	4th FW (ACC), Seymour Johnson AFB, N.C.
FL	920th RQW (AFRC), Patrick AFB, Fla.	SP	52nd FW (USAFE), Spangdahlem AB, Germany
FM	482nd FW (AFRC), Homestead ARB, Fla.	SW	20th FW (ACC), Shaw AFB, S.C.
FS	188th FW (ANG), Fort Smith Arpt., Ark.	TD	53rd WEG (ACC), Tyndall AFB, Fla.
FT	23rd Wing (ACC), Moody AFB, Ga.	TX	301st FW (AFRC), NAS JRB Fort Worth, Tex.
GA	116th ACW (ANG), Robins AFB, Ga.	TY	325th FW (AETC), Tyndall AFB, Fla.
	165th AW (ANG), Savannah Hilton Head Arpt., Ga.	VN	71st FTW (AETC), Vance AFB, Okla.
ш	461st ACW (ACC), Robins AFB, Ga.	WA	57th Wing (ACC), Nellis AFB, Nev.
HD	Det. 1, 53rd Wing (ACC), Holloman AFB, N.M.	WI	115th FW (ANG), Truax Fld., Wis.
НН	15th AW (PACAF), JB Pearl Harbor-Hickam, Hawaii	WM	72nd TES (ACC), Whiteman AFB, Mo.
ш	154th Wing (ANG), JB Pearl Harbor-Hickam, Hawaii	WD	509th BW (AFGSC), Whiteman AFB, Mo.
HL	388th FW (ACC), Hill AFB, Utah	WP	8th FW (PACAF), Kunsan AB, South Korea
но	419th FW (AFRC), Hill AFB, Utah 49th FW (ACC), Holloman AFB, N.M.	wv ww	130th AW (ANG), Yeager Arpt., W.Va.
IA	132nd FW (ANG), Des Moines Arpt., Iowa	XL	35th FW (PACAF), Misawa AB, Japan 47th FTW (AETC), Laughlin AFB, Tex.
ID	124th Wing (ANG), Boise Air Terminal, Idaho	YJ	374th AW (PACAF), Yokota AB, Japan
IN	122nd FW (ANG), Fort Wayne, Ind.	ZZ	18th Wing (PACAF), Kadena AB, Japan
114	122110 1 VV (ANO), I OIT VVAYITE, IIIU.	~~	rom wing (FACAL), Nauella AD, Japan

USAF Grades and Insignia

Officer



Second Lieutenant (O-1)



Brigadier General (O-7)



First Lieutenant (O-2)



Major General (O-8)



Captain (O-3)



Lieutenant General (O-9)



Major (O-4)



General (O-10)



Lieutenant Colonel (O-5)



Colonel (O-6)

Enlisted



No insignia



Airman (E-2)



Airman First Class (E-3)



Senior Airman (E-4)



Staff Sergeant (E-5)



Technical Sergeant (E-6)



Master Sergeant (E-7)



Senior Master Sergeant (E-8)



Chief Master Sergeant (E-9)



Chief Master Sergeant of the Air Force



First Sergeant

The diamond device, shown here on senior master sergeant stripes, denotes an E-7 through E-9 who advises and assists a squadron commander in managing unit activities.



Command Chief Master Sergeant

The star device shown here denotes an E-9 who serves in a 9E000 position, formerly known as a senior enlisted advisor.

Awards and Decorations





















Small Arms Expert Marksmanship Ribbon



Air Force Cross



Legion of Merit



Defense Meritorious Service Medal



Air Force Commendation Medal



Joint Meritorious



Prisoner of War Medal



Outstanding Airman



European-African-Middle Eastern Campaign Medal



Korean Service Medal



Kosovo Campaign Medal



Korean Service Medal



Air Force Overseas Ribbon-Short



Air Force Recruiter



Air Force Training Ribbon



Defense Distinguished Service Medal



Distinguished Flying Cross



Meritorious Service Medal (AF)



Joint Service Achievement Meda



Gallant Unit Citation



Combat Readiness



Air Force Recognition



World War II Victory Medal



Antarctica Service Medal



Afghanistan Campaign Medal



Armed Forces Service Medal



Air Force Overseas



Armed Forces Reserve



Philippine Defense Ribbon



Distinguished Service Medal (AF)



Airman's Medal





Air Force Achievement Medal



Force Meritorious Unit Award



Air Force Good Conduct Medal



American Defense Service Medal



Army of Occupation Medal



Armed Forces Expeditionary Medal



Iraq Campaign Medal



Humanitarian



Air Force Expeditionary Service Ribbon



LISAE NCO PME





Silver Star



Bronze Star Medal



Aerial Achievement Medal



Air Force Combat Action Medal



Air Force Outstanding Unit Award



Good Conduct Medal



American Campaign Medal



Medal for Humane Action



Vietnam Service Medal



Global War on Terrorism Expeditionary Medal



Military Outstanding Volunteer Service Medal



Air Force Longevity Service Award Ribbon



USAF Basic Military Training Honor Graduate Ribbon



Philippine Independence Ribbon

Awards and Decorations Continued



Philippine Presidential Unit Citation



NATO Meritorious Service Medal



Non-Article 5 NATO



Republic of Korea Korean War Service Medal



Presidential Unit Citation



NATO Medal for



Non-Article 5 NATO Medal-ISAF



RVN Gallantry Cross with Palm



NATO Medal for



Republic of Vietnam Campaign Medal



United Nations Service Medal



Article 5 NATO Medal-



Kuwait Liberation Medal, Kingdom of Saudi Arabia



United Nations Medal



Article 5 NATO Medal-Active Endeavor



Kuwait Liberation Medal, Government of Kuwait

Devices



Bronze Star

For number of campaigns or operations, multiple qualifications, or an additional award of an authorized ribbon.



Silver Star One silver star is worn in lieu of five bronze service stars.



Silver Oak Leaf Cluster For sixth, 11th, etc., entitlements or in lieu of five bronze OLCs.



Bronze Oak Leaf Cluster For second and subsequent awards.



Silver and Bronze Stars When worn together on a single ribbon, silver stars are worn to wearer's right of a bronze star.



Silver and Bronze OLCs Silver OLCs are worn to the wearer's right of the bronze OLCs on the same ribbon.



Valor Device

For valor; not an additional award; only one per ribbon; worn to the wearer's right of OLCs on the same ribbon.



Mobility Device Worn with the Armed Forces Reserve Medal to denote active duty status for at least one day during a contingency, here with number of mobilizations.



Hourglass Device Issued for the Armed Forces Reserve Medal in bronze for 10 years of service, silver for 20, and gold for 30.



Plane Device

Worn on Army of Occupation Medal for 90 consecutive days in direct support of the Berlin Airlift, June 26, 1948, to Sept. 30, 1949.



A Device

Worn on Overseas Ribbon-Short for service north of Arctic Circle; one per ribbon; worn to the wearer's right of OLCs.



Arrowhead Device Shows participation in assigned tactical combat parachute, glider,

or amphibious assault landing; worn on campaign medals, Korean Service Medal, and Armed Forces and GWOT Expeditionary medals.



"Wintered Over" Device Worn on Antarctica Service Antarctic continent over the

Medal to denote staying on the winter-bronze for one; gold, two; silver, three.

USAF Specialty Berets With Crests

Airmen in seven USAF specialties are authorized to wear a colored beret along with the crest of that particular field.



Combat Controller/Special **Tactics Officer**



Tactical Air Command and Control (Tactical Air Control Party crest)



Pararescue Jumper/Combat **Rescue Officer**



Air Liaison Officer (TACP crest and rank)



Security Forces



Weather Parachutist



Survival, Evasion, Resistance, and Escape