# The Air Force in Facts and Figures

2015 USAF Almanac

## Structure of the Force

#### How the Air Force Is Organized

This overview describes the Air Force's primary organizational structures and its Air and Space Expeditionary Force.

The **Department of Defense** is a Cabinet agency headed by the Secretary of Defense. It comprises three military departments—Air Force, Army, and Navy—each with a civilian Secretary.

The **Joint Chiefs of Staff (JCS)** constitute DOD's corporate military leadership. The Chairman and vice chairman serve full time in their positions, while the service Chiefs also serve as the military heads of their respective services.

The Secretary of the Air Force (SECAF) heads the **Department of the Air Force**. Supporting the SECAF are the Secretariat staff and the Chief of Staff of the Air Force (CSAF), who oversees the Air Staff. The heads of the major commands report to the CSAF.

Most Air Force units fall under a **major command** (majcom), which has broad functional responsibilities. Majcoms are organized under a unit-oriented scheme, with one or more **numbered air forces**, or a major non-unit scheme, with one or more centers.

The predominant command entity within USAF is the **wing**. A standard wing contains four groups: **operations** (operates primary mission equipment and includes such functions as intelligence),

maintenance (provides weapon system maintenance), mission support (provides base support and services, including civil engineer, logistics readiness, and security forces), and medical.

**Squadrons** form the basic organizational building blocks within a wing, generally working under one of the four groups to provide either mission or functional support. Squadrons may comprise several **flights**.

The Air Force organization also includes field operating agencies (FOAs) and direct reporting units (DRUs).

#### Air and Space Expeditionary Force

To relieve chronic optempo problems stemming from back-to-back operations, the Air Force developed an expeditionary concept initially called the Expeditionary Aerospace Force. The term EAF was supplanted by the term Air and Space Expeditionary Force (AEF). The term AEF also refers to a basic organizational unit.

USAF grouped its power projection and support forces into 10 AEF "buckets of capability" operating in five pairs. Initially, combat air forces (CAF) deployed for a 90-day AEF rotation, with mobility air forces (MAF) and low-density, high-demand (LD/HD) forces operating on longer deployments as needed. In 2004, USAF went to a basic 120-day rotation, while LD/

HD forces, including battle management, battlefield airmen, and reconnaissance assets, normally deployed for 180 days.

In late 2008, USAF began employing Tempo Bands (A-E) with different deployment-to-dwell ratios. For instance, CAF forces in Tempo Band A deployed on a 1:4 ratio—four months (120 days) deployed to 16 months dwell time. The other bands, operating mostly on 180-day deployment cycles, were: B at 1:4; C at 1:3; D at 1:2; and E at 1:1. In 2010, USAF changed 120-day rotations to 180-day, merging Band A with B.

In November 2011, USAF announced plans to change to a new construct, dubbed AEF Next, that would abandon the confusing tempo band approach. The Air Force deployed the first team of Agile Combat Support Airmen under its redesigned air expeditionary force construct in October 2014. Under the new construct. installations deploy larger numbers of airmen from the same unit in order to present a consistent Air Force capacity. The revised construct establishes an 18-month battle rhythm where an airman may deploy for six months followed by 12 months at home station. This allows wings to more effectively posture their forces to meet global mission requirements as well as continue home station training.

#### **Current Air Force Leaders**

Secretary of the Air Force
Air Force Chief of Staff
Chief Master Sergeant of the Air Force

Deborah Lee James Gen. Mark A. Welsh III CMSAF James A. Cody

#### **Date in Position**

Dec. 20, 2013 Aug. 10, 2012 Jan. 24, 2013

# People 2015 USAF Almanac

#### **USAF Total Force**

			` '	pt. 30, 2014)						Estimate
	FY06	FY07	FY08	FY09	FY10	FY11	FY12	FY13	FY14	FY15
Air Force Active Duty										
Officers Enlisted Academy Cadets Total Air Force Active Duty	70,539 273,990 4,424 <b>348,953</b>	65,722 263,372 4,401 <b>333,495</b>	4,482	65,496 263,351 4,561 <b>333,408</b>	4,558	65,487 263,542 4,341 <b>333,370</b>	4,022	64,806 261,976 3,912 <b>330,694</b>	3,879	61,451 249,949 3,879 <b>315,279</b>
Civilian personnel										
Direct hire (excluding technicians) ANG technicians AFRC technicians Total direct hire Indirect hire Total civilian personnel	128,475 21,997 9,427 <b>159,899</b> 6,833 <b>166,732</b>	125,636 22,409 9,127 <b>157,172</b> 6,212 <b>163,384</b>	22,353 8,857 <b>155,908</b> 6,515	123,106 22,391 9,147 <b>154,644</b> 6,346 <b>160,990</b>	22,657 10,068 <b>166,908</b> 6,564	145,407 22,139 9,397 <b>176,943</b> 6,776 <b>183,719</b>	22,859 10,366 <b>175,272</b> 6,714	141,496 22,568 9,277 <b>173,341</b> 6,501 <b>179,842</b>	22,912 8,421 <b>172,844</b> 7,738	141,509 22,142 9,608 <b>173,259</b> 5,388 <b>178,647</b>
Air National Guard										
Selected Reserve Officers Selected Reserve Enlisted Total ANG	13,782 91,876 <b>105,658</b>	13,992 92,162 <b>106,154</b>	14,115 93,564 <b>107,679</b>	14,326 94,870 <b>109,196</b>	14,389 93,287 <b>107,676</b>	14,418 91,267 <b>105,685</b>	14,598 90,791 <b>105,389</b>	14,731 90,977 <b>105,708</b>	15,024 91,356 <b>106,380</b>	14,616 90,384 <b>105,000</b>
Air Force Reserve Command										
Selected Reserve Officers Selected Reserve Enlisted Total AFRC Selected Reserve Individual Ready Reserve Officers IRR Enlisted Total AFRC IRR	16,678 57,397 <b>74,075</b> 11,356 33,548 <b>44,904</b>	16,199 54,083 <b>70,282</b> 13,018 36,831 <b>49,849</b>	15,169 52,396 <b>67,565</b> 13,633 35,668 <b>49,301</b>	14,753 53,233 <b>67,986</b> 12,833 30,349 <b>43,182</b>	14,560 55,559 <b>70,119</b> 11,692 28,863 <b>40,555</b>	14,535 56,786 <b>71,321</b> 11,692 28,863 <b>40,555</b>	14,303 57,125 <b>71,428</b> 11,222 24,271 <b>35,493</b>	14,060 56,853 <b>70,913</b> 11,222 24,271 <b>35,493</b>	13,817 55,967 <b>69,784</b> 11,222 24,271 <b>35,493</b>	15,355 53,087 <b>68,442</b> 11,392 27,482 <b>38,874</b>
Total AFRC	118,979	120,131	116,866	111,168	110,674	111,876	106,921	106,406	105,277	107,316
Total Ready Reserve	224,637	226,285	224,545	220,364	218,350	217,561	212,310	212,114	211,657	212,316

#### **Armed Forces Manpower Trends, End Strength (in Thousands)**

			(As of Sept	1. 30, 2014)						Estimate
	FY06	FY07	FY08	FY09	FY10	FY11	FY12	FY13	FY14	FY15
Active Duty military										
Air Force	349	334	327	333	334	333	333	331	316	315
Army	505	522	544	553	566	566	550	532	508	490
Marine Corps	180	187	199	203	202	201	198	196	188	184
Navy	350	338	332	329	328	325	318	324	326	328
Total	1,384	1,381	1,402	1,418	1,430	1,425	1,399	1,383	1,338	1,317
Guard and Reserve (selected reserve	e)									
Air National Guard	106	106	108	109	108	107	105	106	106	105
AFRC	74	71	68	68	70	71	71	71	70	67
Army National Guard	346	353	360	358	362	358	358	358	354	350
Army Reserve	190	190	197	205	205	205	201	198	195	198
Marine Corps Reserve	40	39	38	39	39	40	40	40	40	39
Naval Reserve	71	70	68	67	65	66	65	62	59	57
Total	827	829	839	846	849	847	840	835	824	816
Direct-hire civilian (full-time equivale	ents)									
Air Force	160	157	156	155	167	177	175	173	173	173
Army	220	221	230	247	260	269	250	242	207	210
Navy/Marine Corps	174	176	178	186	195	201	201	197	183	187
Defense agencies	104	105	108	115	120	125	133	127	189	200
Total	658	659	672	703	742	772	759	739	752	770

#### Active Duty Airmen by Rank (As of Sept. 30, 2014)

Rank	Men	Women	Total
Officers			
General Lieutenant General Major General Brigadier General Colonel Lieutenant Colonel Major Captain First Lieutenant Second Lieutenant Total	10 39 86 130 2,887 8,080 11,221 17,060 5,441 4,991 <b>49,945</b>	1 5 10 8 431 1,382 2,363 4,914 1,752 1,538 <b>12,404</b>	11 44 96 138 3,318 9,462 13,584 21,974 7,193 6,529 <b>62,349</b>
Enlisted			
CMSAF Chief Master Sergeant Senior Master Sergeant Master Sergeant Technical Sergeant Staff Sergeant Senior Airman Airman First Class Airman Airman Basic Total		0 315 967 4,677 7,640 12,091 10,312 8,675 739 1,280 46,696	1 2,507 5,136 25,399 38,582 63,582 57,402 46,315 3,973 7,207 <b>250,104</b>
Academy Cadets	3,013	866	3,879
Total Personnel	256,366	59,966	316,332



CMSAF James Cody (I) greets airmen assigned to Air Force District of Washington, including TSgt. Thomas White (r) at JB Andrews, Md.

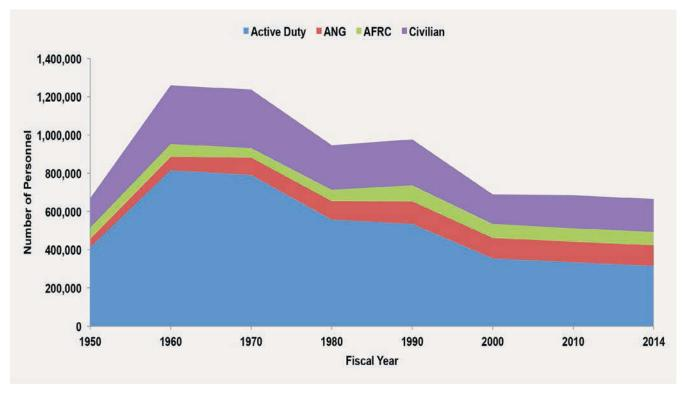
#### **Number and Percentage of Active Duty Airmen by Gender**

			(As of	Sept. 30, 2014)				
	1950	1960	1970	1980	1990	2000	2010	2014
Officers								
Male	55,474	126,014	125,136	89,156	86,714	57,204	53,838	49,945
Percentage	97.3%	97.2%	96.4%	91.3%	86.7%	82.9%	81.3%	80.1%
Female	1,532	3,675	4,667	8,493	13,331	11,819	12,363	12,404
Percentage	2.7%	2.8%	3.6%	8.7%	13.3%	17.1%	18.7%	19.9%
Total Officers	57,006	129,689	129,803	97,649	100,045	69,023	66,201	62,349
Enlisted								
Male	350,489	679,412	652,559	399,517	374,385	231,620	212,491	203,408
Percentage	98.9%	99.2%	98.6%	86.8%	86.0%	80.8%	80.7%	81.3%
Female	3,782	5,651	8,987	60,803	60,803	55,011	50,946	46,696
Percentage	1.1%	0.8%	1.4%	13.2%	14.0%	19.2%	19.3%	18.7%
Total Enlisted	354,271	685,063	661,546	460,320	435,188	286,631	263,437	250,104
Cadets								
Male	0	1,949	4,144	3,907	3,817	3,617	3,592	3,013
Percentage	0.0%	100.0%	100.0%	88.6%	87.3%	84.6%	78.8%	77.7%
Female	0	0	0	504	553	658	966	866
Percentage	0.0%	0.0%	0.0%	11.4%	12.7%	15.4%	21.2%	22.3%
Total Cadets	0	1,949	4,144	4,411	4,370	4,275	4,558	3,879

		Act	tive Duty /	Airmen by	Region			
Regions	1950	1960	1970	1980	1990	2000	2010	2014
US and its territories	342,437	633,327	565,098	445,886	418,027	291,260	277,123	264,977
Europe	24,531	104,899	72,937	76,788	69,296	32,901	30,963	29,215
East Asia, Pacific	36,412	50,679	139,666	32,263	33,558	22,030	12,649	12,084
Africa, Mideast, S. Asia	1,491	11,160	608	674	376	8,972	891	639
Western Hemisphere	6,266	14,106	5,348	2,211	2,356	345	339	290
Other	140	581	7,692	147	11,620	146	12,231	9,127
Total	411,277	814,752	791,349	557,969	535,233	355,654	334,196	316,332

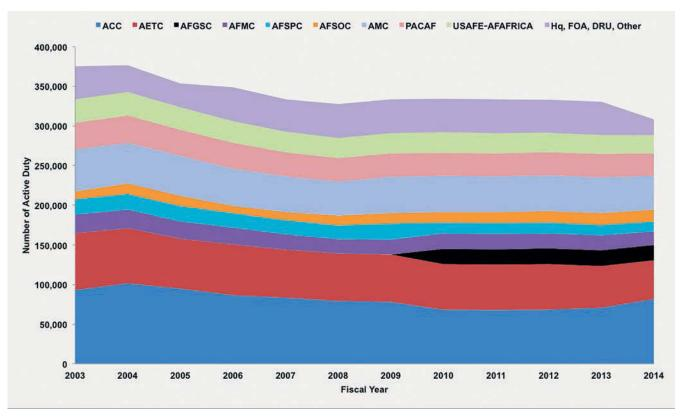
Note: Airmen deployed for operations in Afghanistan and Iraq are included in US (transients) and Other totals.

#### **Total Force Over Time**



Note: Data for 1950 and 1960 as of June 30; data for other years as of Sept. 30. Sources: *Air Force* Magazine's "USAF Almanac," various years; US Census Bureau, "Statistical Abstract of the United States"; "Department of Defense Selected Manpower Statistics," various years.

#### **Active Duty Airmen by Active Duty Major Command**



Note: Data for 1950 and 1960 as of June 30; data for other years as of Sept. 30.

#### Personnel Strength by Commands, FOAs, and DRUs

(As of Sept. 30, 2014)

	Military	Civilian	Total
Active Duty Major Commands Air Combat Command Air Education and Training Command Air Force Global Strike Command Air Force Materiel Command Air Force Space Command Air Force Special Operations Command Air Mobility Command Pacific Air Forces US Air Forces Europe-Air Forces Africa Total Major Commands	81,694 49,116 19,011 17,334 12,653 14,292 42,630 28,779 23,043 <b>285,552</b>	12,718 14,076 2,343 59,223 7,318 1,579 8,344 7,652 5,782 119,035	94,412 63,192 21,354 76,557 19,971 15,871 50,974 36,431 28,825 <b>407,587</b>
Field Operating Agencies (FOAs) Air Force Agency for Modeling and Simulation Air Force Audit Agency Air Force Civil Engineer Center Air Force Cost Analysis Agency Air Force Financial Services Center Air Force Flight Standards Agency Air Force Historical Research Agency Air Force Inspection Agency Air Force Inspection Agency Air Force Installation Contracting Agency Air Force Intelligence Analysis Agency Air Force Medical Operations Agency Air Force Medical Operations Agency Air Force Medical Support Agency Air Force Motituary Affairs Operations Air Force Office of Special Investigations Air Force Operations Group Air Force Personnel Center Air Force Personnel Operations Agency Air Force Petroleum Agency Air Force Public Affairs Agency Air Force Review Boards Agency Air Force Safety Center Air Force Security Forces Center Air Force Weather Agency Air National Guard Readiness Center Total FOAs	6	14	20
	0	572	572
	109	1,045	1,154
	22	88	110
	0	98	98
	94	50	144
	0	44	44
	84	20	104
	225	464	689
	47	75	122
	536	241	777
	194	158	352
	230	87	317
	0	31	31
	1,507	824	2,331
	40	3	43
	829	1,617	2,446
	8	237	245
	37	56	93
	245	38	283
	17	81	98
	38	62	100
	307	47	354
	1,169	312	1,481
	63	669	732
	5,807	6,933	12,740
Direct Reporting Units (DRUs) Air Force District of Washington Air Force Operational Test & Evaluation Center US Air Force Academy (excluding cadets) Total DRUs	3,544	931	4,475
	331	227	558
	1,943	1,282	3,225
	<b>5,818</b>	<b>2,440</b>	<b>8,258</b>
Other Hq. USAF Other Academy Cadets Total Other	1,809	1,794	3,603
	10,467	42,642	53,109
	3,879	0	3,879
	<b>16,155</b>	<b>44,436</b>	<b>60,591</b>
Total Strength	316,332	172,844	489,176



Cadet 3rd Class Kenneth McGhee (I) and Cadet 2nd Class Miranda Mila (r) prepare for a training flight in a TG-16A glider at the Air Force Academy.

#### **Active Duty Personnel Strength** (As of Sept. 30, 2014)

Year

1973

1974

1975

1976

1977

1978

1979

1980

1981

1982

1983

1984

1985

1986

1987

1988

1989

1990

1991

1992

1993

1994

1995

1996

1997

1998

1999

2000

2004

2008

2015

Number

691,182

643,970

612,751

585,416

570,695

569,712

559,455

557,969

570,302

582,845

592,044

597,125

601,515

608,199

607,035

576,446

570,880

535,233

510,432

470,315

444,351

426,327

400,409

389,001

377,385

367,470

360,590

355,654

353,571

368,251

375,062

376,616

353,696

348,953

333,495

327,379

333,408

334,196

333,370

332,918

330,694

316,332

315,279

Year Number 1907 3 1908 13 1909 27 1910 11 1911 23 1912 51 1913 114 1914 122 1915 208 1916 311 1917 1,218 195,023 1918 1919 25,603 1920 9,050 1921 11,649 1922 9,642 1923 9,441 1924 10,547 1925 9,670 1926 9,674 1927 10,078 1928 10,549 1929 12,131 1930 13,531 1931 14,780 1932 15,028 1933 15,099 1934 15,861 1935 16,247 2001 2002 1936 17,233 2003 1937 19,147 1938 21,089 2005 1939 23,455 2006 1940 51,165 1941 152,125 2007 1942 764,415 1943 2,197,114 2009 2,372,292 2010 1944 2011 1945 2,282,259 2012 1946 455,515 1947 305,827 2013 387,730 2014 1948 1949 419,347 1950 411,277 1951 788,381 1952 983,261 1953 977,593 1954 947,918 1955 959.946 1956 909,958 1957 919,835 1958 871,156 1959 840,435 1960 814,752 1961 821,151 1962 884,025 1963 869,431 1964 856,798 1965 824,662 1966 887,353 1967 897,494 1968 904,850 1969 862,353 1970 791,349 1971 755,300 1972 725,838 Note: 2015 number is an estimate.

# Budgets 2015 USAF Almanac

#### Terms Explained

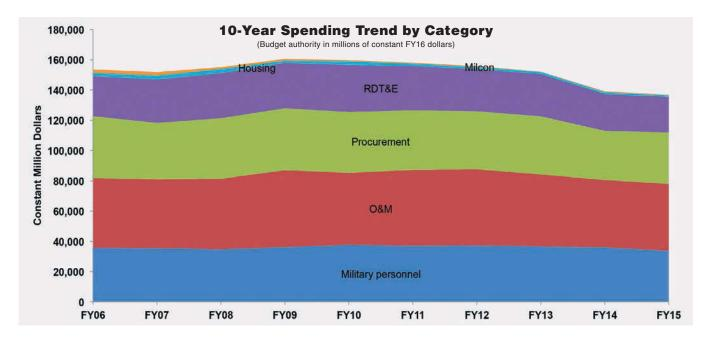
Funding levels can be expressed in several ways. **Budget authority** is the value of new obligations that the federal government is authorized to incur. These include some obligations to be met in later years. Figures can also be expressed in **outlays** (actual expenditures, some of which are covered by amounts that were authorized in previous years).

Another difference concerns the value of money. When funding is in **current** or **then-year** dollars, no adjustment for inflation has taken place. This is the actual amount of dollars that has been or is to be spent, budgeted, or forecast. When funding is expressed in **constant dollars**, or **real dollars**, the effect of inflation has been factored out to make direct comparisons between budget years possible. A specific

year, often the present one, is chosen as a baseline for constant dollars.

Normally, Congress first authorizes payment, then appropriates it. **Authorization** is an act of Congress that establishes or continues a federal program or agency and sets forth guidelines to which it must adhere. **Appropriation** is an act of Congress that enables federal agencies to spend money for specific purposes.

		Air Fo	rce Bud	get—A	10-Year	Perspe	ctive			
(Budget authority in millions of current and constant FY16 dollars; excludes costs of the Global War on Terror.)										
Current dollars	FY06	FY07	FY08	FY09	FY10	FY11	FY12	FY13	FY14	FY15
Military personnel	\$29,548	\$30,163	\$30,677	\$31,847	\$33,614	\$34,235	\$35,131	\$34,990	\$35,022	\$33,767
O&M	38,036	38,584	40,957	44,353	42,267	45,820	47,007	45,152	43,012	44,302
Procurement	33,603	31,490	35,136	35,938	35,830	36,277	36,020	36,609	31,325	33,814
RDT&E	21,813	24,342	26,262	26,305	27,700	26,982	26,113	26,642	23,533	23,594
Milcon	1,964	2,285	2,507	1,404	2,317	1,416	1,468	1,468	1,291	1,045
Housing	1,761	1,900	1,001	990	569	591	490	493	465	328
Revolving & Mgmt. Fund	s 213	43	60	61	64	67	65	66	62	62
Total	\$126,938	\$128,807	\$136,600	\$140,900	\$142,361	\$145,386	\$146,295	\$145,420	\$134,709	\$136,912
0	E\/00	EV.07	E\/00	E\/00	E)/40	EV44	E)/40	EV40	EV4.4	EV4 5
Constant dollars	FY06	FY07	FY08	FY09	FY10	FY11	FY12	FY13	FY14	FY15
Military personnel	\$35,821	\$35,571	\$34,852	\$36,327	\$37,739	\$37,244	\$37,433	\$36,732	\$36,186	\$34,510
O&M	46,111	45,501	46,532	50,592	47,454	49,847	50,087	47,399	44,442	45,277
Procurement	40,737	37,136	39,918	40,993	40,227	39,466	38,380	38,431	32,366	34,558
RDT&E	26,444	28,706	29,837	30,005	31,099	29,354	27,824	27,968	24,315	24,113
Milcon	2,381	2,695	2,848	1,602	2,601	1,540	1,564	1,541	1,334	1,068
Housing	2,135	2,241	1,137	1,129	639	643	522	518	480 64	335
Revolving & Mgmt. Fund		51	68	70		73	69	69	٠.	63
Total	\$153,887	\$151,900	\$155,193	\$160,721	\$159,830	\$158,165	\$155,880	\$152,658	\$139,187	\$139,924
Percentage real growth	FY06	FY07	FY08	FY09	FY10	FY11	FY12	FY13	FY14	FY15
Military personnel	-0.4%	-0.7%	-2.0%	4.2%	3.9%	-1.3%	0.5%	-1.9%	-1.5%	-4.6%
O&M	8.6%	-1.3%	2.3%	8.7%	-6.2%	5.0%	0.5%	-5.4%	-6.2%	1.9%
Procurement	1.0%	-8.8%	7.5%	2.7%	-1.9%	-1.9%	-2.8%	0.1%	-15.8%	6.8%
RDT&E	3.6%	8.6%	3.9%	0.6%	3.6%	-5.6%	-5.2%	0.5%	-13.1%	-0.8%
Milcon	40.1%	13.2%	5.7%	-43.8%	62.4%	-40.8%	1.5%	-1.5%	-13.4%	-19.9%
Housing	2.2%	5.0%	-49.2%	-0.7%	-43.4%	0.6%	-18.8%	-0.9%	-7.2%	-30.2%
Total	3.9%	-1.3%	2.2%	3.6%	-0.6%	-1.0%	-1.4%	-2.1%	-8.8%	0.5%
Numbers do not add due to rour										



#### **Defense Budget Authority**(\$ billions)

		(\$ DIIIIONS)		Planned			
	2014	2015	2016	2017	2018	2019	2020
No War Costs, Current Dollars							
	\$496.3	\$496.1	\$534.3	\$547.0	\$556.0	\$564.0	\$570.0
No War Costs, Constant FY 2015 Dollars	;						
	\$515.5	\$507.0	\$534.3	\$535.0	\$531.3	\$526.5	\$519.3
With War Costs, Current Dollars	\$581.4	\$560.4	\$585.3	\$574.0	\$583.0	\$591.0	\$597.0
With War Costs, Constant FY 2015 Dolla	rs						
	\$600.7	\$572.7	\$585.3	\$561.4	\$557.1	\$551.7	\$543.9

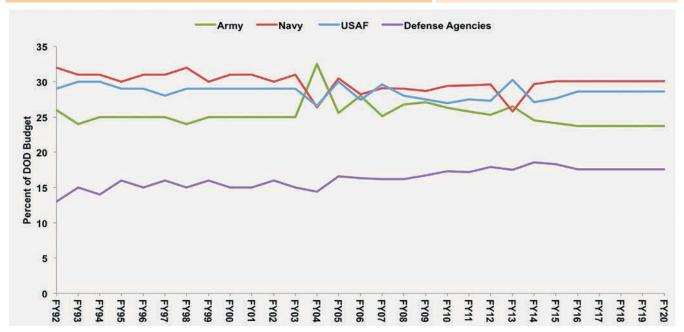
#### **Defense Outlays**

		(\$ billions)		Planned			
	2014	2015	2016	2017	2018	2019	2020
Current Dollars							
	\$577.9	\$567.7	\$586.5	\$575.1	\$563.2	\$561.1	\$568.3
Constant FY 2015 Dollars							
	\$597.1	\$580.2	\$586.5	\$562.4	\$538.1	\$523.8	\$517.8

#### **Service and Agency Shares of Total DOD Budget**

(Budget authority in billions of constant FY16 dollars)

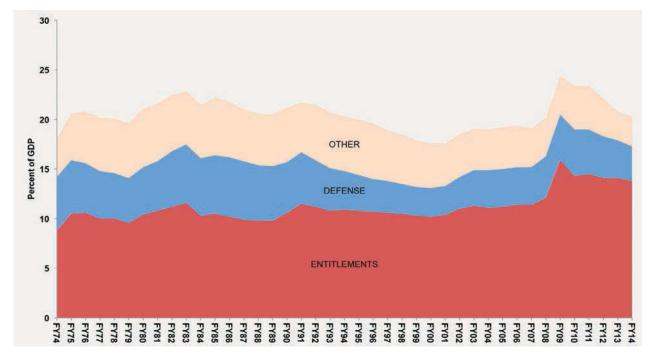
				Planned			
	2014	2015	2016	2017	2018	2019	2020
Dollars							
Air Force	\$139.2	\$139.9	\$152.9	\$153.0	\$152.1	\$150.6	\$148.5
Army	125.7	122.1	126.5	126.8	126.0	124.8	123.1
Navy/Marine Corps	152.2	152.5	161.0	161.0	160.0	158.5	156.3
Defense agencies	95.4	92.6	94.0	94.2	93.6	92.7	91.4
Total	\$512.8	\$507.0	\$534.3	\$535.0	\$531.6	\$526.5	\$519.3
Percentages							
Air Force	27.1%	27.6%	28.6%	28.6%	28.6%	28.6%	28.6%
Army	24.5%	24.1%	23.7%	23.7%	23.7%	23.7%	23.7%
Navy/Marine Corps	29.7%	30.1%	30.1%	30.1%	30.1%	30.1%	30.1%
Defense agencies	18.6%	18.3%	17.6%	17.6%	17.6%	17.6%	17.6%
Note: USAF shares above include non-Blue funding. Outyea	rs estimates based o	n FY 2016 share	s.				
<b>USAF's Blue-only share</b>				Note: USAF	budget includes	Blue, dollars for pro	ograms actually
Dollars	\$109.5	\$111.7	\$122.2			lue, dollars USAF d	
Percentage	21.4%	22.0%	22.9%		and space-relate	USAF's accounts, ed funding.	Such as some



#### **Federal Budget Outlay Categories**

#### **Percentages of GDP**

Year	Total Outlays	Deficit/ Surplus	Entitlements	Defense	Year	Total Outlays	Deficit/ Surplus	Entitlements	Defense
1974	18.1	0.5	8.8	5.4	1995	20.0	3.0	10.8	3.6
1975	20.6	3.4	10.5	5.4	1996	19.6	2.2	10.7	3.3
1976	20.8	3.9	10.6	5.0	1997	18.9	1.2	10.6	3.2
1977	20.2	2.5	10.0	4.8	1998	18.5	0.3	10.5	3.0
1978	20.1	2.4	10.0	4.6	1999	17.9	0.0	10.3	2.9
1979	19.6	1.5	9.6	4.5	2000	17.6	0.9	10.2	2.9
1980	21.1	2.6	10.4	4.8	2001	17.6	0.3	10.4	2.9
1981	21.6	2.4	10.8	5.0	2002	18.5	2.9	11.0	3.2
1982	22.5	3.6	11.2	5.6	2003	19.1	4.8	11.3	3.6
1983	22.8	5.9	11.6	5.9	2004	19.0	4.7	11.1	3.8
1984	21.5	4.7	10.3	5.8	2005	19.2	3.8	11.2	3.8
1985	22.2	5.2	10.5	5.9	2006	19.4	3.2	11.4	3.8
1986	21.8	5.2	10.2	6.0	2007	19.1	2.4	11.4	3.8
1987	21.0	3.5	9.9	5.9	2008	20.2	4.4	12.1	4.2
1988	20.6	3.7	9.8	5.6	2009	24.4	10.8	15.9	4.6
1989	20.5	3.7	9.8	5.5	2010	23.4	9.3	14.3	4.7
1990	21.2	4.7	10.6	5.1	2011	23.4	8.9	14.5	4.5
1991	21.7	5.3	11.5	5.2	2012	22.1	7.2	14.1	4.2
1992	21.5	5.3	11.2	4.7	2013	20.8	4.3	14.1	3.8
1993	20.7	4.4	10.8	4.3	2014	20.3	3.0	13.8	3.5
1994	20.3	3.6	10.9	3.9	1				



Source: "The Budget and Economic Outlook: Fiscal Years 2015-2025," Congressional Budget Office, January 2015.

#### **Where To Find Budget Data**

#### **Congressional Budget Office**

http://www.cbo.gov/

■ Topics>>Budget

#### **Defense Department Comptroller**

http://comptroller.defense.gov

- Budget materials by fiscal year
- Links to budget pages for each service

#### Office of Management and Budget

http://www.whitehouse.gov/omb/

- The Budget (current fiscal year, including appendices and historical tables)
- Links to past budgets (via GPO Access)

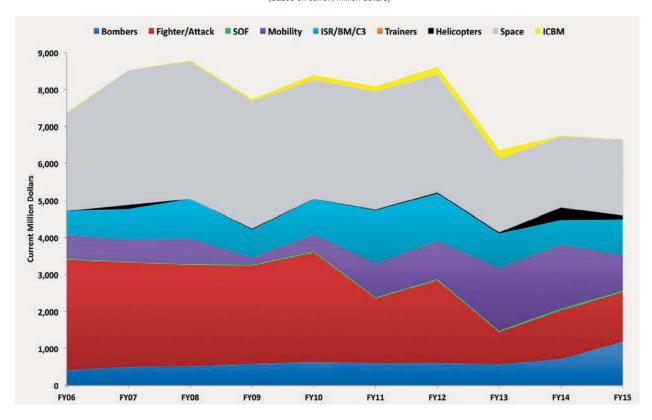
#### Government Printing Office (GPO) Access to Budget

 $\label{lem:http://www.gpo.gov/fdsys/browse/collectionGPO.} \\ action?collectionCode=BUDGET$ 

■ Current and historical budget documents through Clinton Administration

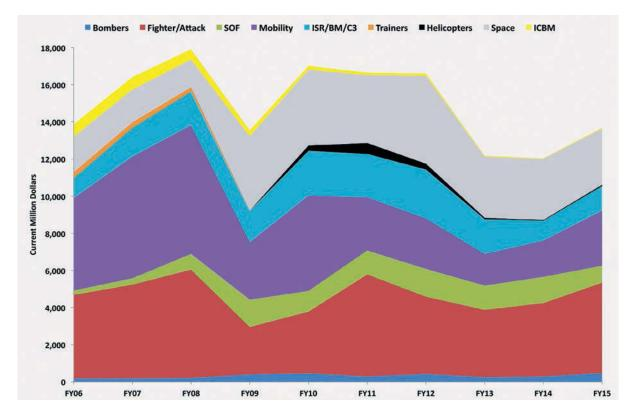
#### 10 Years of RDT&E Funding for USAF Major Programs by Category

(Based on current million dollars)



#### 10 Years of Procurement Funding for USAF Major Programs by Category

(Based on current million dollars)



# Equipment 2015 USAF Almanac

#### Aircraft Total Active Inventory (TAI) (As of Sept. 30, 2014)

	Active	ANG	AFRC	Total Force		Active	ANG	AFRC	Total Force
Bomber					Tanker				
B-1	63	0	0	63	HC-130J	11	0	0	11
B-2	20	0	0	20	HC-130N	2	6	1	9
B-52	58	· ·	18	76	HC-130P	10	3	5	18
Total	141	0	18	159	KC-10	59	0	0	59
TOTAL	141	U	10	159					
C:					KC-135R	132	152	62	346
Fighter/Attack					KC-135T	30	24	0	54
A-10C	159	91	47	297	Total	244	185	68	497
F-15C	101	112	0	213					
F-15D	13	23	0	36	Transport				
F-15E	220	0	0	220	C-5A	0	10	12	22
F-16C	465	294	55	814	C-5B	8	0	16	24
F-16D	110	45	2	157	C-5C	1	0	0	1
F-22A	167	20	0	187	C-5M	18	0	0	18
F-35A	38	0	0	38	C-12C	16	0	0	16
Total	1,273	585	104	1,962	C-12D	6	0	0	6
Total	1,270	000	104	1,502	C-12F	2	0	0	2
Special Ope Fo	24000				C-12J	4	0	0	
Special Ops Fo			0	0					4
AC-130H	6	0	0	6	C-17	178	26	18	222
AC-130U	17	0	0	17	C-20B	5	0	0	5
AC-130W	12	0	0	12	C-20C	1	0	0	1
CV-22	38	0	0	38	C-20H	2	0	0	2
MC-130H	20	0	0	20	C-20K	1	0	0	1
MC-130J	19	0	0	19	C-21	34	2	0	36
MC-130P	12	4	0	16	C-32A	4	0	0	4
Total	124	4	0	128	C-37A	9	0	0	9
Total	124	•	· ·	120	C-37B	3	0	0	3
ISR/BM/C3					C-38A	0	2	0	2
	0.4		0	04					
E-3B	21	0	0	21	C-40B	4	0	0	4
E-3C	5	0	0	5	C-40C	0	3	4	7
E-3G	5	0	0	5	C-130E	2	0	0	2
E-4	4	0	0	4	C-130H	36	138	85	259
TE-8A	0	1	0	1	C-130J	74	16	10	100
E-8C	0	16	0	16	LC-130H	0	10	0	10
EC-130H	14	0	0	14	VC-25	2	0	0	2
EC-130J	0	7	0	7	Total	410	207	145	762
MC-12W	41	0	0	41					
MQ-1	118	34	0	152	Helicopter				
MQ-9	143	11	0	154	HH-60G	66	17	15	98
NC-135W	143	0	0	134	TH-1H	28	0	0	28
OC-135	2	0	0	2	UH-1N	62	0	0	62
RC-26	0	11	0	11	Total	156	17	15	188
RC-135S	3	0	0	3	_				
RC-135U	2	0	0	2	Trainer				
RC-135V	8	0	0	8	T-1	178	0	0	178
RC-135W	9	0	0	9	T-6	445	0	0	445
RQ-4B	30	0	0	30	T-38A	54	0	0	54
TC-130H	1	0	0	1	AT-38B	6	0	0	6
TC-135W	3	0	0	3	T-38C	447	0	0	447
TU-2	5	0	0	5	T-41	4	0	0	4
U-2	27	0	0	27	T-51	3	0	0	3
WC-130H	0	8	0	8	T-53	25	0	0	25
WC-130J	0	0	10	10	UV-18	3	0	0	3
WC-135C	1	0	0	1	Gliders	30	0	0	30
WC-135W	1	0	0	1	Total	1,195	0	0	1,195
Total	444	88	10	542					
<b>Total active inver</b>	ntory (TAI): aircra	ft assigned to o	perating force	es for mission.					

Total active inventory (TAI): aircraft assigned to operating forces for mission, training, test, or maintenance. Includes primary, backup, and attrition reserve aircraft.

#### **Total Number of Aircraft in Service Over Time**

(As of Sept. 30, 2014)

Type of Aircraft—Active	FY05	FY06	FY07	FY08	FY09	FY10	FY11	FY12	FY13	FY14
Bomber	173	172	173	153	154	150	144	144	141	141
Fighter/Attack	1,622	1,619	1,552	1,496	1,468	1,256	1,287	1,289	1,287	1,273
Special Ops Forces	98	103	100	94	89	98	105	117	122	124
ISR/BM/C3	134	137	266	292	320	362	381	413	394	444
Tanker	285	278	277	262	260	263	247	246	243	244
Transport	525	529	454	449	452	458	429	425	413	410
Helicopter	169	160	160	170	159	160	151	170	138	156
Trainer	1,267	1,284	1,111	1,074	1,114	1,000	1,190	1,213	1,189	1,195
Total Active Duty	4,273	4,282	4,093	3,990	4,016	3,747	3,934	4,017	3,927	3,987
Type of Aircraft—ANG										
Bomber	0	0	0	0	0	0	0	0	0	0
Fighter/Attack	764	765	746	687	664	614	639	635	630	585
Special Ops Forces	4	4	4	4	4	4	4	4	4	4
ISR/BM/C3	26	29	28	45	45	80	80	87	86	88
Tanker	252	260	235	215	182	179	189	189	187	185
Transport	249	245	258	244	241	240	242	232	223	207
Helicopter	18	18	18	18	17	17	17	17	17	17
Total ANG	1,313	1,321	1,289	1,213	1,153	1,134	1,171	1,164	1,147	1,086
Type of Aircraft—AFRC										
Bomber	9	9	9	9	9	9	18	18	18	18
Fighter/Attack	120	120	104	103	108	97	100	101	95	104
Special Ops Forces	14	14	14	14	14	10	10	5	4	0
ISR/BM/C3	20	17	17	11	11	14	12	11	11	10
Tanker	89	89	85	69	69	69	72	72	71	68
Transport	133	146	152	149	149	149	152	148	147	145
Helicopter	15	15	15	15	15	15	15	15	15	15
Total AFRC	400	410	396	370	375	363	379	370	361	360
Total Force	5,986	6,013	5,778	5,573	5,544	5,244	5,484	5,551	5,435	5,433

#### **ICBMs and Spacecraft in Service Over Time**

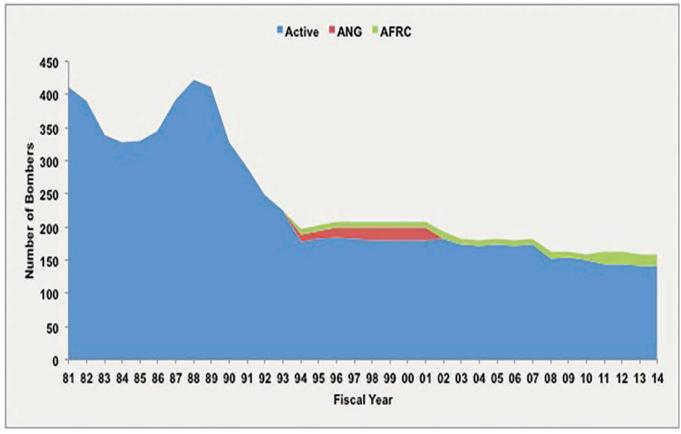
(As of Sept. 30, 2014)

			(, to o. copt. t	30, 20,						
Type of System Minuteman III Peacekeeper Total ICBMs	<b>FY05</b> 500 0 <b>500</b>	<b>FY06</b> 450 0 <b>450</b>	<b>FY07</b> 450 0 <b>450</b>	<b>FY08</b> 450 0 <b>450</b>	<b>FY09</b> 450 0 <b>450</b>	<b>FY10</b> 450 0 <b>450</b>	<b>FY11</b> 450 0 <b>450</b>	<b>FY12</b> 450 0 <b>450</b>	<b>FY13</b> 450 0 <b>450</b>	<b>FY14</b> 450 0 <b>450</b>
AEHF ATRR						1	1	2 1	2	3
DMSP	4	4	6	6	6	6	6	4	4	6
DSCS DSP (classified)	9	9	9	9	9	8	8	8	8	7
GPS	29	30	30	30	30	36	34	30	31	38
Milstar	5	5	5	5	5	5	5	5	5	5
SBIRS					2	2	2	2	2	2
SBSS						1	1	1	1	1
WGS					2	3	3	3	4	6
Total Satellites	47	48	50	50	54	62	60	56	58	68

AEHF: Advanced Extremely High Frequency; ATRR: Advanced Technology Risk Reduction; DMSP: Defense Meteorological Satellite Program; DSCS: Defense Satellite Communications System; DSP: Defense Support Program; GPS: Global Positioning System; SBIRS: Space Based Infrared System; SBSS: Space Based Surveillance System; WGS: Wideband Global SATCOM

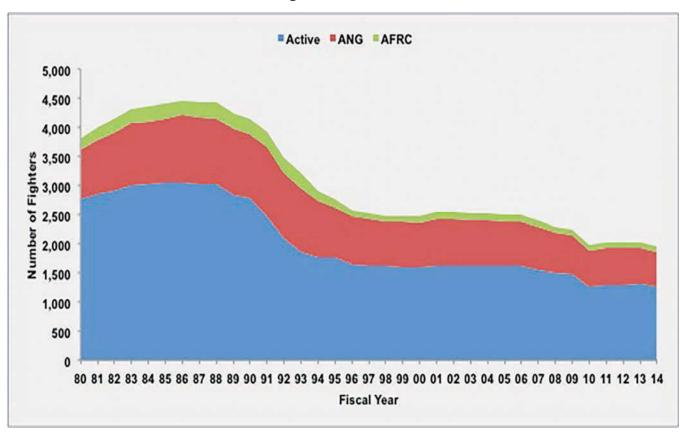
Tactical Aircraft Flying Hours per Crew per Month (As of Sept. 30, 2014)										
	FY05	FY06	FY07	FY08	FY09	FY10	FY11	FY12	FY13	FY14
Active Duty	15.3	16.0	15.9	14.4	17.0	19.4	17.7	13.5	14.8	13.2
ANG	10.6	10.6	10.0	9.0	9.0	8.5	7.8	7.1	9.6	51.4
AFRC	11.6	17.5	12.5	14.4	14.1	14.9	16.5	15.8	12.3	12.0

#### **Bombers Over Time**



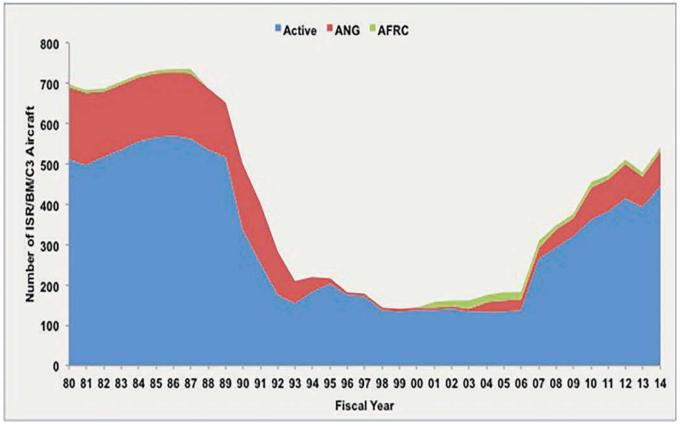
Source for historical data (1980-2000): "Arsenal of Airpower: USAF Aircraft Inventory, 1950-2009," Mitchell Institute Press, November 2010.

#### **Fighters Over Time**



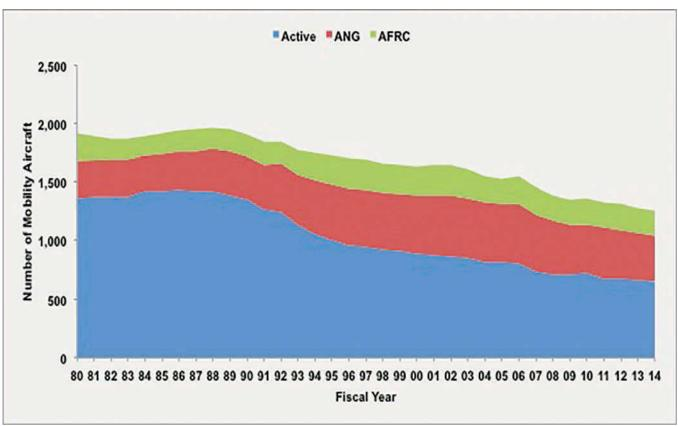
Source for historical data (1980-2000): "Arsenal of Airpower: USAF Aircraft Inventory, 1950-2009," Mitchell Institute Press, November 2010.

#### ISR/BM/C3 Aircraft Over Time



Source for historical data (1980-2000): "Arsenal of Airpower: USAF Aircraft Inventory, 1950-2009," Mitchell Institute Press, November 2010.

#### **Mobility Aircraft Over Time**



Source for historical data (1980-2000): "Arsenal of Airpower: USAF Aircraft Inventory, 1950-2009," Mitchell Institute Press, November 2010.

#### **Total Force Aircraft Age**

(As of Sept. 30, 2014)

	Total Force	Averege		Total Fo
	TAI	Average Age		iotai Fo
Bomber			Transport	
B-1B Lancer	63	27.0	C-5A Galaxy	
B-2A Spirit	20	18.9	C-5B Galaxy	
B-52H Stratofortress	76	52.4	C-5C Galaxy	
Total	159	32.7	C-5M Super Galaxy	
Fightow/Attook			C-12C Huron	
Fighter/Attack			C-12D Huron C-12F Huron	
A-10C Thunderbolt II	297	32.5	C-12J Huron	
F-15C Eagle	213	29.6	C-17 Globemaster III	2
F-15D Eagle	36	29.5	C-20B	
F-15E Strike Eagle	220	24.2	C-20C	
F-16C Fighting Falcon	814	23.8 23.7	C-20H	
F-16D Fighting Falcon F-22A Raptor	150 187	23.7 7.7	C-21	
F-35A Lightning II	38	1.8	C-27J Spartan	
Total	1, <b>955</b>	21.6	C-32A	
Total	1,933	21.0	C-37A	
Special Ops Forces			C-37B	
			C-38A	
AC-130H Spectre	6	44.5	C-40B	
AC-130U Spooky	17	23.2	C-40C	
AC-130W Stinger II	12	24.9	C-130E Hercules	
CV-22 Osprey	38	3.2	C-130H Hercules	2
MC-130E Combat Talon	0	_	C-130J Hercules	1
MC-130H Combat Talon II	20	25.7	LC-130H Hercules	
MC-130J Commando II	19	1.7	VC-25 "Air Force One"	_
MC-130P Combat Shadow <b>Total</b>	16 <b>128</b>	46.7 <b>21.2</b>	Total	7
Total	120	21.2	Helicopter	
ISR/BM/C3			HH-60G Pave Hawk	
E-3B Sentry (AWACS)	19	35.6	TH-1H Iroquois	
E-3C Sentry (AWACS)	5	31.3	UH-1H Iroquois	
E-3G Sentry (AWACS)	5	32.5	UH-1N Iroquois	
E-4 NAOC	4	39.9	Total	1
E-8C JSTARS	16	13.3		
EC-130H Compass Call	14	40.9	Trainer	
EC-130J Commando Solo	7	13.8	T-1 Jayhawk	
MC-12W	41	5.7	T-6 Texan II	4
MQ-1 Predator	152	7.5	T-38A Talon	
MQ-9 Reaper	154	3.6	(A)T-38B Talon	
OC-135 Open Skies	2	52.0	T-38C Talon	4
RC-26B Condor RC-135S Cobra Ball	11	19.93	T-41 Mescalero	
RC-135U Combat Sent	3 2	52.0 49.2	T-51	
RC-135V Rivet Joint	8	49.5	T-53	
RC-135W Rivet Joint	9	50.6	UV-18 Twin Otter	
RQ-4B Global Hawk	30	9.0	Gliders	
TC-130H (C2 trainer)	1	48.5	Total	1,1
TC-135W (C2 trainer)	3	51.8		
TE-8A JSTARS	1	23.3	Grand Total	5,4
TU-2 (trainer)	5	30.0		
U-2 Dragon Lady	27	31.2		
WC-130H Hercules	8	48.3	Decommissioned sinc	o 2009 this B 52
WC-130J Hercules (Hurricane Hunte		13.0	being restored to join	
WC-135C Constant Phoenix	1	49.9	being restored to join	OSAI S IICCL.
WC-135W Constant Phoenix	1	52.0	the state of the s	
Total	539	32.9		BANK S
Tanker				- Shar
	11	1.0		100
HC-130J Combat King II HC-130N King	11 9	1.9 36.1	4.90	
HC-130N King HC-130P King	9 18	36. I 48.1	J 60	1 11
KC-10 Extender	59	29.3		(B)
KC-135R Stratotanker	346	29.3 52.1	The second second	The same
10011 Olialolalinoi	070	JZ. I	The state of the s	THE RESERVE TO SERVE THE PARTY OF THE PARTY

54

497

54.2

36.9



orce

TAI

28

25

16

6 2

4

5

1

2

0 4

9

3

2

4

7

2

259

100

10 2

768

98

28

169

178 445

54

447

6

4 3

25

3

0 43

36

222

1 18 **Average** 

Age

42.5

26.1 43.7

27.5

37.7 30.0

29.9

26.3

12.2

26.9

26.6

19.1

28.3

15.6

12.9

4.2

16.0

10.3

8.3

51.0

27.3

9.6 28.6

23.5

23.4

24.4

33.1

42.1

24.9

19.5

8.5

47.4

50.1 50.7

44.7

8.7

2.2

30.1

KC-135T Stratotanker

**Total** 



Code	Unit and Location	Code	Unit and Location
AC	177th FW (ANG), Atlantic City Arpt., N.J.	LF	56th FW (ACC), Luke AFB, Ariz.
AF	USAF Academy, Colo.	LI	106th RQW (ANG), F. S. Gabreski Arpt., N.Y.
AK	3rd Wing (PACAF), JB Elmendorf-Richardson, Alaska	LN	48th FW (USAFE-AFAFRICA), RAF Lakenheath, UK
	354th FW (PACAF), Eielson AFB, Alaska	MA	104th FW (ANG), Barnes Arpt., Mass.
	176th Wing (ANG), JB Elmendorf-Richardson, Alaska	MD	175th Wing (ANG), Martin State Arpt., Md.
AL	187th FW (ANG), Montgomery Regional Arpt., Ala.	MI	127th Wing (ANG), Selfridge ANGB, Mich.
AP	12th FTW (AETC), NAS Pensacola, Fla.	MM	341st MW (AFGSC), Malmstrom AFB, Mont.
AV	31st FW (USAFE-AFAFRICA), Aviano AB, Italy	MN	133rd AW (ANG), MinnSt. Paul Arpt./ARS
AZ	162nd Wing (ANG), Tucson Arpt., Ariz.		148th FW (ANG), Duluth Arpt., Minn.
ВВ	9th RW (ACC), Beale AFB, Calif.	MO	366th FW (ACC), Mountain Home AFB, Idaho
	Det. 2, 53rd Wing (ACC), Beale AFB, Calif.	MT	5th BW (AFGSC), Minot AFB, N.D.
BD	307th BW (AFRC), Barksdale AFB, La.		91st MW (AFGSC), Minot AFB, N.D.
CA	129th RQW (ANG), Moffett Field, Calif.	NY	174th ATKW (ANG), Hancock Fld., N.Y.
	144th FW (ANG), Fresno Yosemite Arpt., Calif.	OF	55th Wing (ACC), Offutt AFB, Neb.
	163rd RW (ANG), March ARB, Calif.	ОН	179th AW (ANG), Mansfield Lahm Arpt., Ohio
СВ	14th FTW (AETC), Columbus AFB, Miss.		180th FW (ANG), Toledo Express Arpt., Ohio
CH	432nd Wing (ACC), Creech AFB, Nev.	OK	137th ARW (ANG), Will Rogers World Arpt., Okla.
CO	140th Wing (ANG), Buckley AFB, Colo.		138th FW (ANG), Tulsa Arpt., Okla.
CT	103rd AW (ANG), Bradley Arpt., Conn.		552nd ACW (ACC), Tinker AFB, Okla.
D	100th ARW (USAFE-AFAFRICA), RAF Mildenhall, UK	os	51st FW (PACAF), Osan AB, South Korea
DC	113th Wing (ANG), JB Andrews, Md.	OT	31st TES (ACC), Edwards AFB, Calif.
DM	355th FW (ACC), Davis-Monthan AFB, Ariz.		49th TES (ACC), Barksdale AFB, La.
DR	943rd RQG (AFRC), Davis-Monthan AFB, Ariz.		53rd Wing (ACC), Eglin AFB, Fla.
DY	7th BW (ACC), Dyess AFB, Texas		88th TES (ACC), Nellis AFB, Nev.
ED	412th TW (AFMC), Edwards AFB, Calif.		337th TES (ACC), Dyess AFB, Texas
EG	33rd FW (AETC), Eglin AFB, Fla.		422nd TES (ACC), Nellis AFB, Nev.
EL	28th BW (ACC), Ellsworth AFB, S.D.		556th TES (ACC), Creech AFB, Nev.
EN	80th FTW (AETC), Sheppard AFB, Texas		Det. 4, 53rd Wing (ACC), Creech AFB, Nev.
ET	96th TW (AFMC), Eglin AFB, Fla.	RA	12th FTW (AETC), JBSA-Randolph AFB, Texas
FC	336th TRG (AETC), Fairchild AFB, Wash.	RS	86th AW (USAFE-AFAFRICA), Ramstein AB, Germany
FE	90th MW (AFGSC), F. E. Warren AFB, Wyo.	SA	149th FW (ANG), JBSA-Lackland AFB, Texas
FF	1st FW (ACC), JB Langley-Eustis, Va.	SC	169th FW (ANG), McEntire JNGB, S.C.
	192nd FW (ANG), JB Langley-Eustis, Va.	SD	114th FW (ANG), Joe Foss Fld., S.D.
FL	920th RQW (AFRC), Patrick AFB, Fla.	SJ	4th FW (ACC), Seymour Johnson AFB, N.C.
FM	482nd FW (AFRC), Homestead ARB, Fla.	SP	52nd FW (USAFE-AFAFRICA), Spangdahlem AB, Germany
FS	188th Wing (ANG), Fort Smith Arpt., Ark.	SW	20th FW (ACC), Shaw AFB, S.C.
FT GA	23rd Wing (ACC), Moody AFB, Ga. 116th ACW (ANG), Robins AFB, Ga.	TD TX	53rd WEG (ACC), Tyndall AFB, Fla.
GA	165th AW (ANG), Savannah Hilton Head Arpt., Ga.	1.	147th RW (ANG), Ellington Fld., Texas 301st FW (AFRC), NAS JRB Fort Worth, Texas
HD	Det. 1, 53rd Wing (ACC), Holloman AFB, N.M.	TY	325th FW (AETC), Tyndall AFB, Fla.
НН	15th Wing (PACAF), JB Pearl Harbor-Hickam, Hawaii	VN	71st FTW (AETC), Vance AFB, Okla.
	154th Wing (ANG), JB Pearl Harbor-Hickam, Hawaii	WA	57th Wing (ACC), Nellis AFB, Nev.
HL	388th FW (ACC), Hill AFB, Utah	WI	115th FW (ANG), Truax Fld., Wis.
	419th FW (AFRC), Hill AFB, Utah	WM	72nd TES (ACC), Whiteman AFB, Mo.
но	49th Wing (ACC), Holloman AFB, N.M.	*****	509th BW (AFGSC), Whiteman AFB, Mo.
IA	132nd Wing (ANG), Des Moines Arpt., Iowa	WP	8th FW (PACAF), Kunsan AB, South Korea
ID	124th FW (ANG), Boise Air Terminal, Idaho	wv	130th AW (ANG), Yeager Arpt., W.Va.
IN	122nd FW (ANG), Fort Wayne, Ind.	ww	35th FW (PACAF), Misawa AB, Japan
JZ	159th FW (ANG), NAS JRB New Orleans	XL	47th FTW (AETC), Laughlin AFB, Texas
KC	442nd FW (AFRC), Whiteman AFB, Mo.	YJ	374th AW (PACAF), Yokota AB, Japan
LA	2nd BW (AFGSC), Barksdale AFB, La.	ZZ	18th Wing (PACAF), Kadena AB, Japan
			3 (· · · · · · /, · · · · · · · · · · ) owbon

# **USAF** Grades and Insignia

#### **Officer**



Second Lieutenant (O-1)



Brigadier General (O-7)



First Lieutenant (O-2)



Major General (O-8)



Captain (O-3)



Lieutenant General (O-9)



Major (O-4)



(0-10)

Lieutenant Colonel (O-5)



Colonel (O-6)

#### **Enlisted**

Airman Basic (E-1) No insignia



Airman (E-2)



Airman First Class (E-3)



Senior Airman (E-4)



Staff Sergeant (E-5)



Technical Sergeant (E-6)



Master Sergeant (E-7)



Senior Master Sergeant (E-8)



Chief Master Sergeant (E-9)



Chief Master Sergeant of the Air Force



**First Sergeant** 

The diamond device, shown here on senior master sergeant stripes, denotes an E-7 through E-9 who advises and assists a squadron commander in managing unit activities.



Command Chief Master

Sergeant

The star device shown here denotes an E-9 who serves in a 9E000 position, formerly known as a senior enlisted advisor.

### **Awards and Decorations**

Shown in order of precedence.













Air Force Organizational **Excellence Award** 



Air Reserve Forces Meritorious Service Medal



Asiatic-Pacific Campaign Medal



National Defense Service Medal



Southwest Asia Service Medal



Global War on Terrorism



Air & Space Campaign



Air Force Longevity Service Award Ribbon



**USAF Basic Military** Training Honor Graduate Ribbon



Air Force Cross



Legion of Merit



**Defense Meritorious** Service Medal



Air Force Commendation Medal



Joint Meritorious Unit Award



Prisoner of War Medal



of the Year Ribbon



European-African-Middle Eastern Campaign Medal



Korean Service Medal



Kosovo Campaign Medal



Korean Defense Service



**Nuclear Deterrence** 



**USAF Basic Military** Training Instructor Ribbon



Small Arms Expert Marksmanship Ribbon



Defense Distinguished



Distinguished Flying Cross



Meritorious Service Medal (AF)



Joint Service Achievement Medal



**Gallant Unit Citation** 



Combat Readiness



Air Force Recognition Ribbon



Victory Medal





Afghanistan Campaign Medal



Armed Forces Service Medal



Air Force Overseas Ribbon-Short



Air Force Recruiter Ribbon



Air Force Training Ribbon



**Distinguished Service** Medal (AF)



Airman's Medal



Air Medal



Air Force Achievement Medal



Air Force Meritorious



Air Force Good Conduct Medal



American Defense



Army of Occupation Medal



Armed Forces Expeditionary Medal



Iraq Campaign Medal



Humanitarian Service Medal



Air Force Overseas Ribbon-Long



Armed Forces Reserve Medal



Philippine Defense Ribbon



Silver Star



**Bronze Star Medal** 



**Aerial Achievement** 



Air Force Combat Action Medal



Air Force Outstanding **Unit Award** 



**Good Conduct Medal** 



American Campaign



Medal for Humane



Vietnam Service Medal



Global War on Terrorism **Expeditionary Medal** 



Military Outstanding Volunteer Service Medal







USAF NCO PME Graduate Ribbon



Philippine Liberation

#### Awards and Decorations, Continued



Philippine Independence



United Nations



Article 5 NATO Medal-



Kuwait Liberation Medal, Government of Kuwait



Philippine Presidential Unit Citation



NATO Meritorious Service Medal



Non-Article 5 NATO Medal-Balkans



Republic of Korea Korean War Service



ROK Presidential Unit Citation



NATO Medal for Yugoslavia



Non-Article 5 NATO Medal-ISAF



RVN Gallantry Cross with Palm



NATO Medal for



Republic of Vietnam Campaign Medal



United Nations Service Medal



Article 5 NATO Medal-Eagle Assist



Kuwait Liberation Medal, Kingdom of Saudi Arabia

#### **Devices**



#### Bronze Star

For number of campaigns or operations, multiple qualifications, or an additional award of an authorized ribbon.



Silver Star
One silver star is worn in lieu of
five bronze service stars.



Silver Oak Leaf Cluster For sixth, 11th, etc., entitlements or in lieu of five bronze OLCs.



Bronze Oak Leaf Cluster For second and subsequent awards.



Silver and Bronze Stars When worn together on a single ribbon, silver stars are worn to wearer's right of a bronze star.



Silver and Bronze OLCs Silver OLCs are worn to the wearer's right of the bronze OLCs on the same ribbon.



## Valor Device For valor; not an additional award; only one per ribbon; worn to the wearer's right of OLCs on the same ribbon.



#### Mobility Device

Worn with the Armed Forces Reserve Medal to denote Active Duty status for at least one day during a contingency; here with number of mobilizations.



Hourglass Device Issued for the Armed Forces Reserve Medal in bronze for 10 years of service, silver for 20, and gold for 30.



Plane Device Worn on Army of Occupation Medal for 90 consecutive days in direct support of the Berlin Airlift, June 26, 1948, to Sept. 30, 1949.



#### A Device

Worn on Overseas Ribbon-Short for service north of Arctic Circle; one per ribbon; worn to the wearer's right of OLCs.



Arrowhead Device
Shows participation in assigned
tactical combat parachute, glider,
or amphibious assault landing;
worn on campaign medals, Korean Service Medal, and Armed
Forces and GWOT Expeditionary
medals.



"Wintered Over" Device Worn on Antarctica Service Medal to denote staying on the Antarctic continent over the winter—bronze for one; gold, two; silver, three.

#### **USAF Specialty Berets**

Airmen in seven USAF specialties are authorized to wear a colored beret along with the insignia of that particular field.



Combat Controller/Special Tactics Officer



Tactical Air Command and Control (Tactical Air Control Party crest)



Pararescue/Combat Rescue Officer



Air Liaison Officer (TACP flash and rank)



**Security Forces** 



**Weather Parachutist** 



Survival, Evasion, Resistance, and Escape